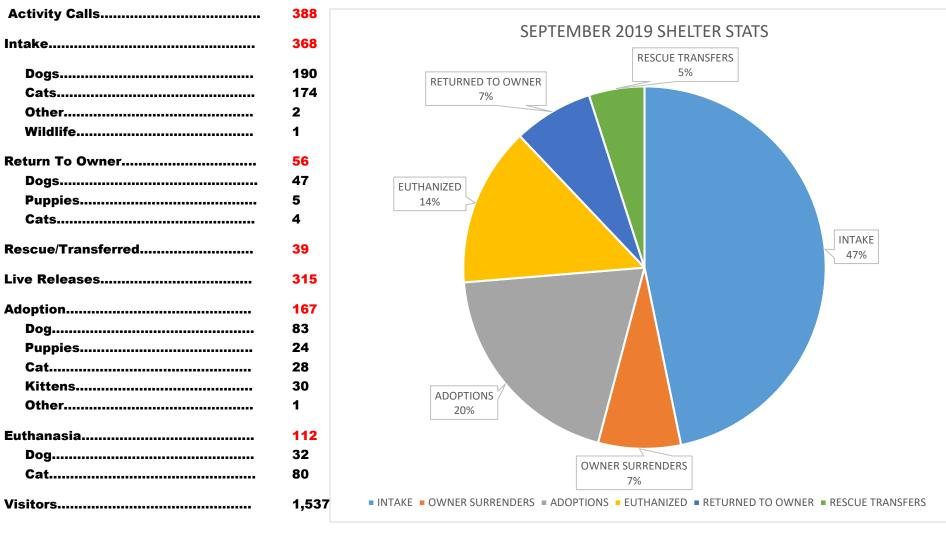


September 2019 Animal Care and Control Stats



Officer Field Activity and Intake/Adoption Statistics

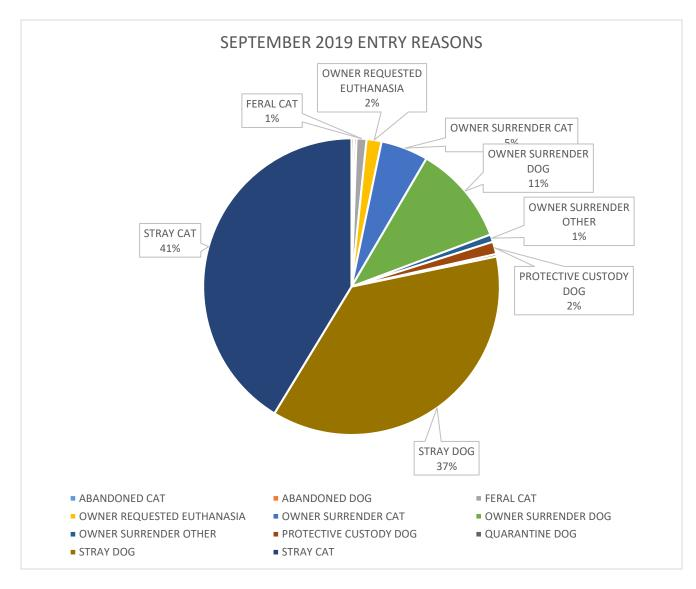


Incoming Calls Fielded.....

2.527

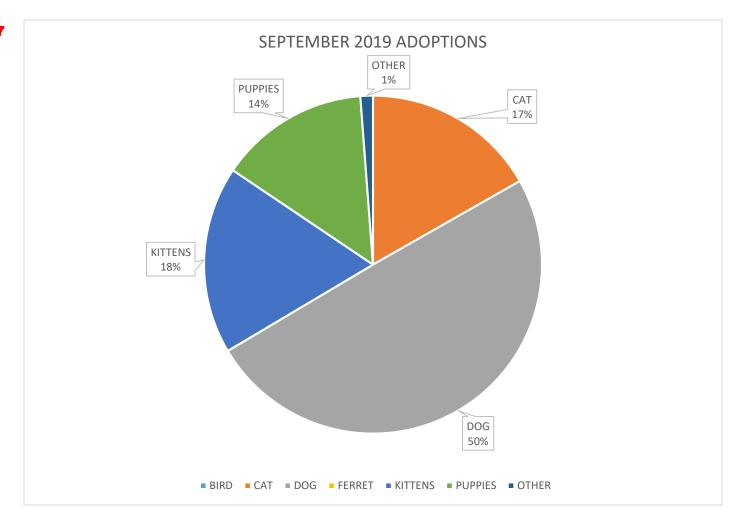
SHELTER STATS (ENTRY REASON)

Entry Reason	368
Owner Surrender	59
Biting/Quarantine	1
Protective Custody	5
Died	0
Abandoned	2
Stray Dog	136
Stray Cat	152
Euth Request	6
Feral Cat	4
Adoption Return	0
Wildlife	1
Other	4



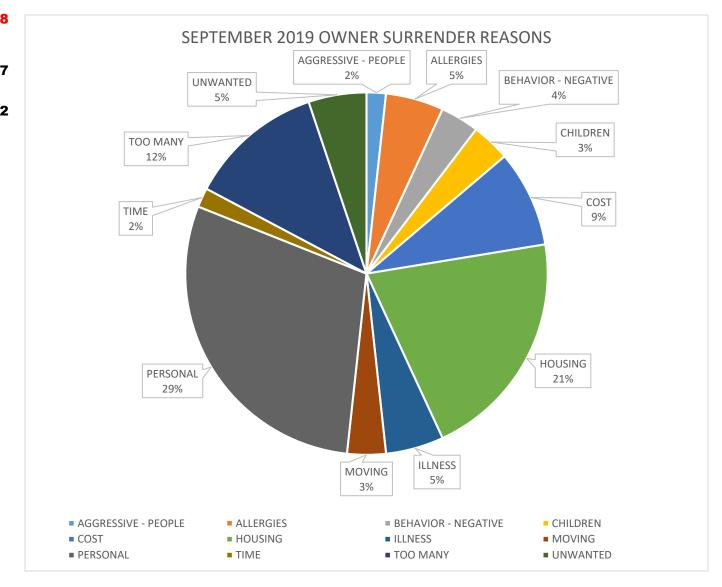
SHELTER ADOPTIONS BY SPECIES

Adoptions	167
Bird	0
Cat	28
Chicken	0
Dog	83
Ferret	0
Kittens	21
Puppies	26
Other	2



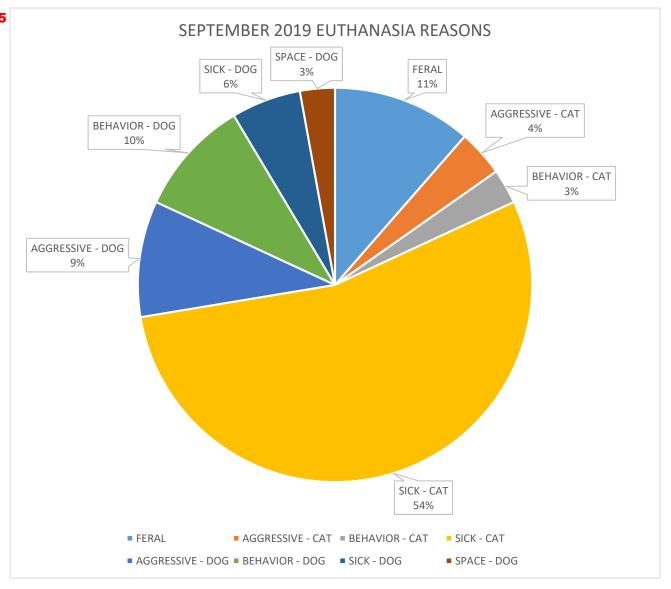
OWNER SURRENDER STATISTICS

58
7
17
1
12
5
2
3
2
1
0
0
0
3
3
2



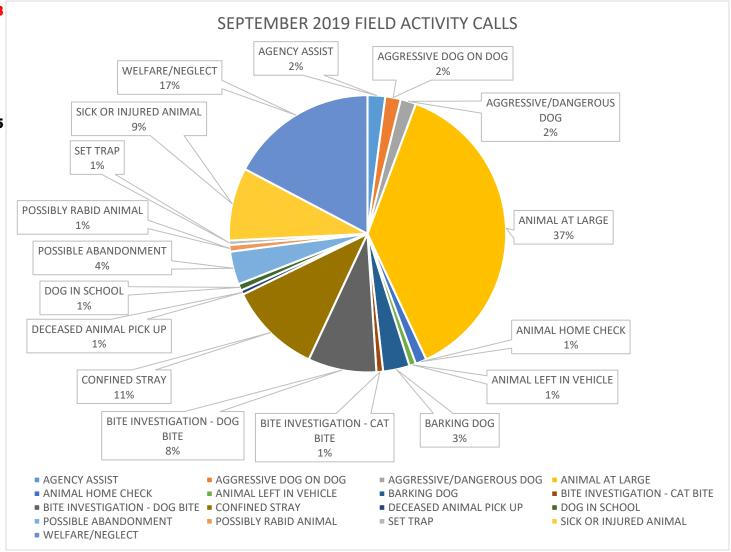
EUTHANASIA STATISTICS

Euthanasia	10
Cat/Kitten – Behavior	3
Cat/Kitten – Aggressive	4
Cat – Feral	12
Cat/Kitten – Injured	0
Cat/Kitten- Sick	57
Dog/Puppy – Aggressive	10
Dog/Puppy – Behavior	10
Dog/puppy - Sick	6
Dog/Puppy – Space	3
Dog – Owner Requested	6
Dog/Puppy – Feral	0

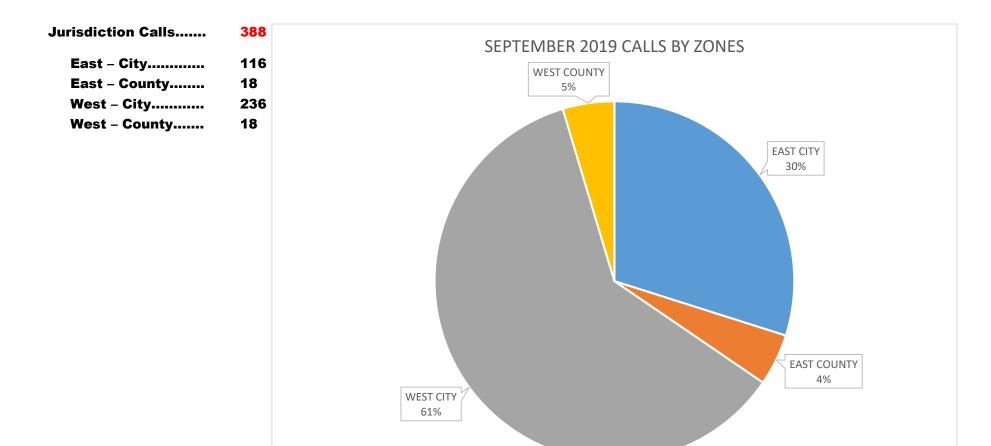


OFFICER ACTIVITY STATISTICS

~	ctivity calls	. 300
	Aggressive/Dangerous Dog	7
	Aggressive Dog to Dog	7
	Animal Home Check	5
	Animal Left in Vehicle	4
	Animals at Large	145
	Barking Dog	12
	Bite Investigation	34
	Confined Stray	42
	Assist Police	
	Possible Abandonment	15
	Possible Rabid Animal	3
	Sick or Injured Animal	33
	Welfare/Neglect	
	Dog in School	
	Set Trap	
	Follow Up	
		_



OFFICER ACTIVITY STATISTICS (Calls by Zones)



■ EAST CITY ■ EAST COUNTY ■ WEST CITY ■ WEST COUNTY

OFFICER ACTIVITY STATISTICS (Calls by Jurisdiction)

Jurisdiction City/County	388	SEPTEMBER 2019 CALLS BY JURISDICTION
Clarksville City	352	
County	36	COUNTY 9%

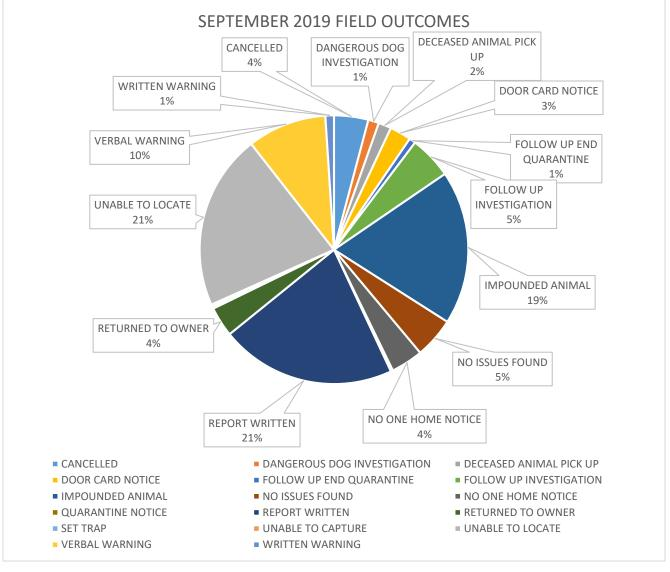
CLARKSVILLE CITY 91%

CLARKSVILLE CITYCOUNTY

SHELTER NOTES

Officer Field Activity	388
No One Home Notice	15
Verbal Warning	37
Written Warning	4
Animal Impounded	72
Deceased Animal Pickup	6
Returned to Owner	14
Report Written	82
No Issues Found	19
Unable to Locate Animal/Issu	e 82
Follow Up	23
Cruelty Investigation	0
Dangerous Dog Investigation.	5
Set Trap	1
Pick Up Trap	0
Cancelled	16

Notification Left..... 11



SHELTER NOTES

Calls by Day of Week	388
Monday	80
Tuocday	64

 Tuesday......
 61

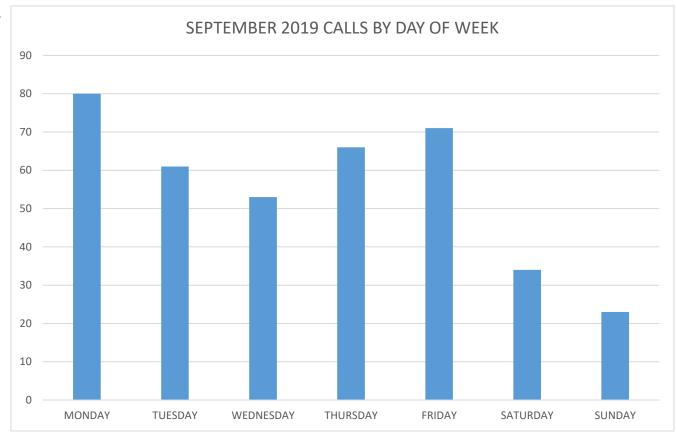
 Wednesday.....
 53

 Thursday.....
 66

 Friday......
 71

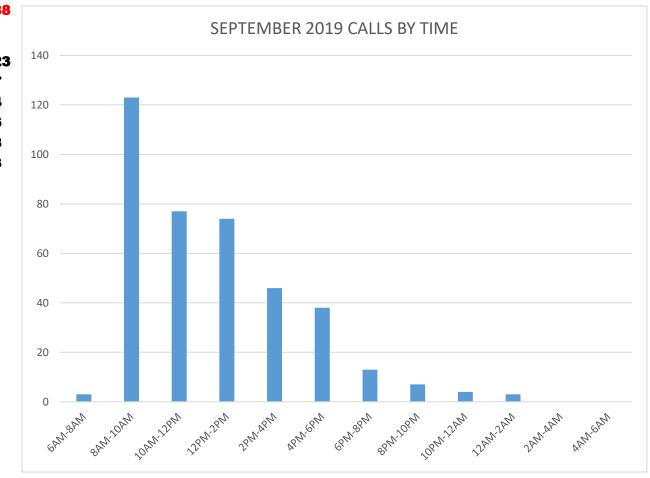
 Saturday......
 34

 Sunday......
 23



SHELTER NOTES

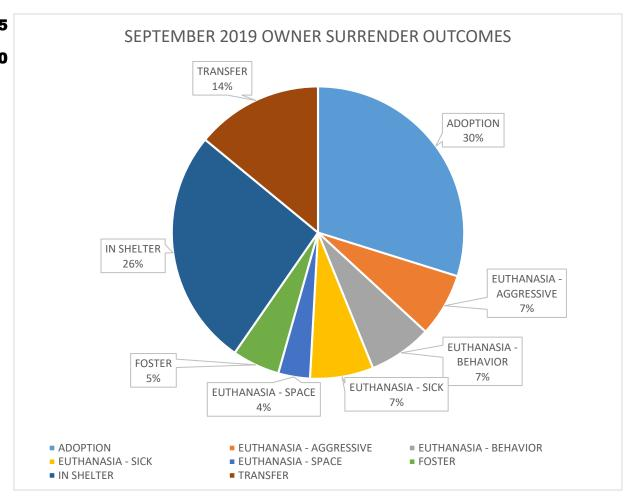
Calls by Time of Day	38
6AM TO 8AM	3
8AM TO 10AM	12
10AM TO 12PM	77
12PM TO 2PM	74
2PM TO 4PM	46
4PM TO 6PM	38
6PM TO 8PM	13
8PM TO 10PM	7
10PM TO 12AM	4
12AM TO 2AM	3
2AM TO 4AM	0
4AM TO 6AM	0



SHELTER NOTES

Beginning September 1st, 2018 our new Owner Surrender Policy was instituted at Montgomery County Animal Care and Control. The below figures will represent the number of pets that were owner surrendered and their subsequent outcome after being surrendered to the shelter. This number does not represent the number of pets that are diverted from entering the shelter.

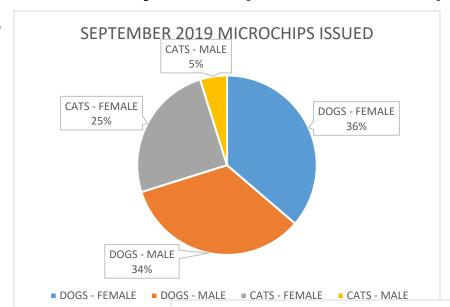
Owner Surrenders	5
Adopted	20
Transferred/Rehomed	8
Remain in Shelter	7
Foster	5
Euthanasia – Owner Requested	4
Euthanasia – Aggressive	6
Euthanasia – Sick/Injured	1
Euthanasia – Space	3
Reclaimed	1

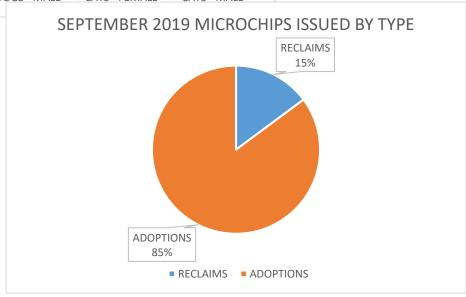


SHELTER NOTES

Beginning on September 1st, 2018, Montgomery County Animal Care and Control instituted a new policy requiring all dogs and cats that are adopted or reclaimed at our facility must be implanted with a microchip tracking device.

Micro	chips Issued	124
	Dogs – Female	45
	Dogs – Male	42
	Cats – Female	31
	Cats - Male	6
	Reclaims	19
	Adoption	109
	Microchip Clinic	n/a





SHELTER NOTES

Beginning September 1st, 2018 we will be instituting the new Owner Surrender Policy and mandatory microchipping through the shelter. The figures below represent a running total from January 1st, 2018 to July 31st 2018. We will be running a month to month comparison to the 2017 figures at the conclusion of this calendar year.

	Jan.	Feb.	Mar.	Apr.	May	Jun.	Jul.	Aug.	Sept.	Oct.	Nov.	Dec.	Total 2018	Trend
Owner Surrenders	59	67	80	102	101	111	92	94	39	40	46	27	858	
Stray Dogs/Puppy's	117	126	126	140	150	131	121	131	129	158	154	156	1,639	
Stray Cats/Kittens	60	70	73	89	156	157	166	138	115	166	102	62	1,354	
Call for Service	464	419	469	505	494	394	357	423	383	427	469	412	5,216	
Euthanasia Dog	25	57	29	27	43	43	33	36	33	33	22	35	416	
Euthanasia Cat	18	31	23	16	81	95	121	117	74	76	41	25	718	
Microchips Issued	N/A	N/A	N/A	N/A	N/A	N/A	N/A	N/A	117	177	132	128	554	
LIVE RELEASE RATE	2018													
TOTAL RATE	82%	77%	84%	85%	65%	80%	56%	67%	69%	71%	77 %	81%	74%	
DOGS	86%	80%	86%	87%	80%	85%	79%	80%	75%	84%	84%	81%	82 %	
CATS	74%	73 %	76%	82%	41%	52%	41%	56%	62 %	57%	69%	82%	64%	
Owner Surrenders	48	60	47	83	78	38	34	55	58				409	613
Stray Dogs/Puppy's	130	135	178	144	149	154	184	184	136				1,074	1,611
Stray Cats/Kittens	69	41	42	67	189	229	191	191	152				828	1,242
Call for Service	475	376	504	426	441	438	444	438	388				3,098	4,647
Euthanasia Dog	23	42	27	18	31	28	21	54	29				223	335
Euthanasia Cat	6	8	26	21	18	102	23	81	76				262	393
Microchips Issued	109	105	131	128	118	153	236	162	124				745	1,118
LIVE RELEASE RATE	89%	82%	83%	87%	85%	67%	91%	70%	74%				82%	
DOGS	74%	79%	89%	92%	85%	87%	91%	81%	87%				85%	
CATS	92%	90%	63%	75%	85%	49%	90%	51%	55%				76%	