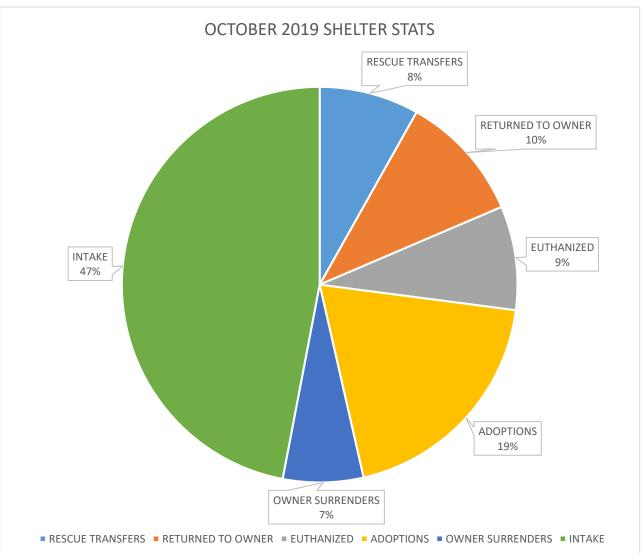


October 2019 Animal Care and Control Stats



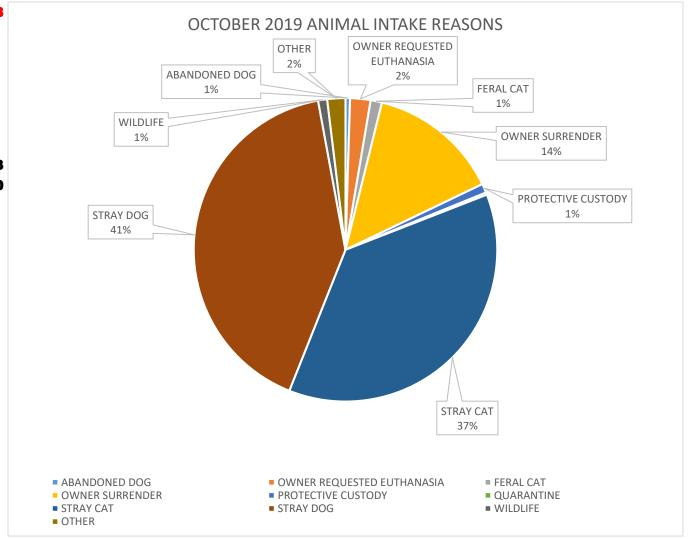
Officer Field Activity and Intake/Adoption Statistics

Activity Calls	468
Intake	415
Dogs	205
Cats	197
Other	9
Wildlife	4
Return To Owner	92
Dogs	57
Puppies	0
Cats	0
Rescue/Transferred	72
Live Releases	395
Adoption	161
Dog	71
Puppies	24
Cat	27
Kittens	36
Other	3
Euthanasia	102
Dog	23
Cat	79
Visitors	1,936
Incoming Calls Fielded	3,010



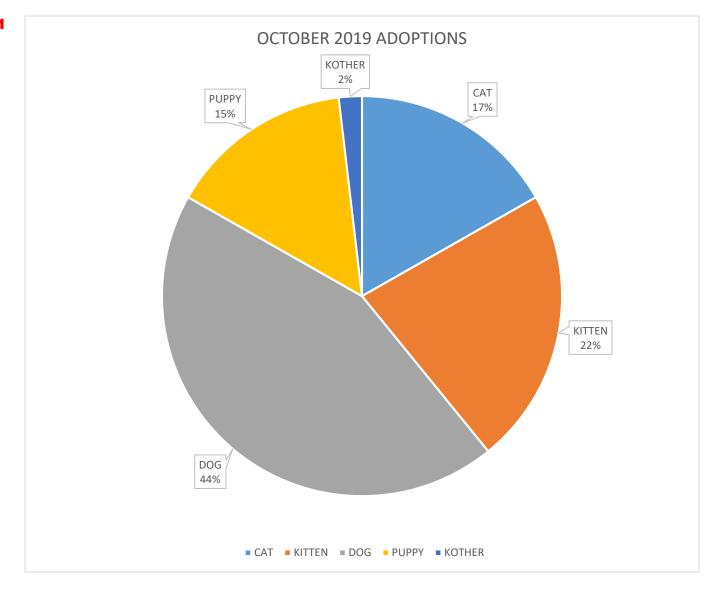
SHELTER STATS (ENTRY REASON)

Entry Reason	368
Abandoned Dog	2
Owner Requested Euth	9
Feral Cat	5
Owner Surrender	41
Protective Custody	4
Quarantine	1
Stray Cat	153
Stray Dog	170
Wildlife	4
Other	8



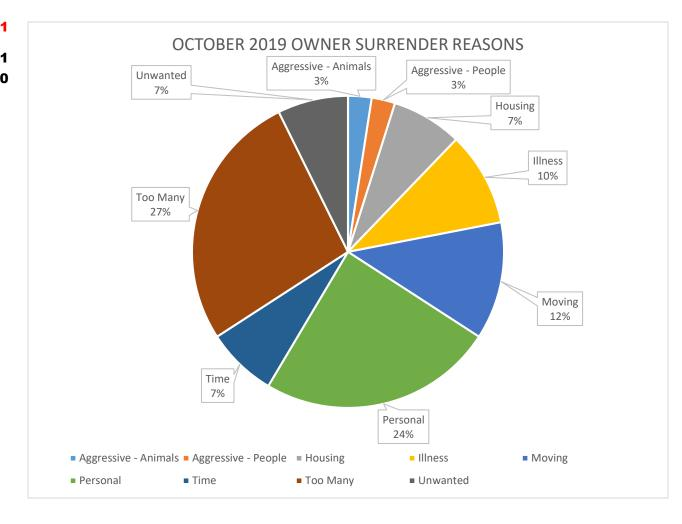
SHELTER ADOPTIONS BY SPECIES

Adoptions	161
Bird	0
Cat	27
Chicken	0
Dog	71
Ferret	1
Kittens	36
Puppies	24
Other	2



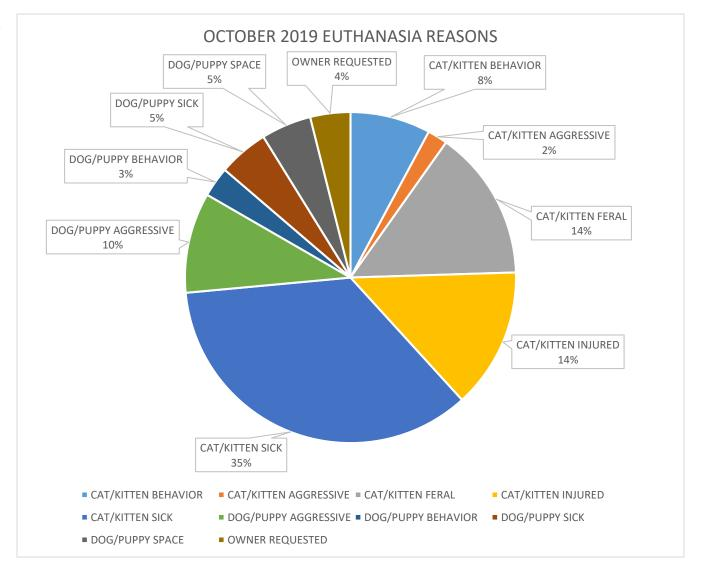
OWNER SURRENDER STATISTICS

Owner Surrenders	'	4
Too Many Pets		1
Personal		1(
No Time	. ;	3
Housing		3
Cost	(0
Moving	!	5
Illness	4	4
Children	(0
Aggressive – People	'	1
Aggressive – Animals	'	1
Landlord		
House Soiling	(0
Allergies	()
Unwanted	(3
Behavior	. (0



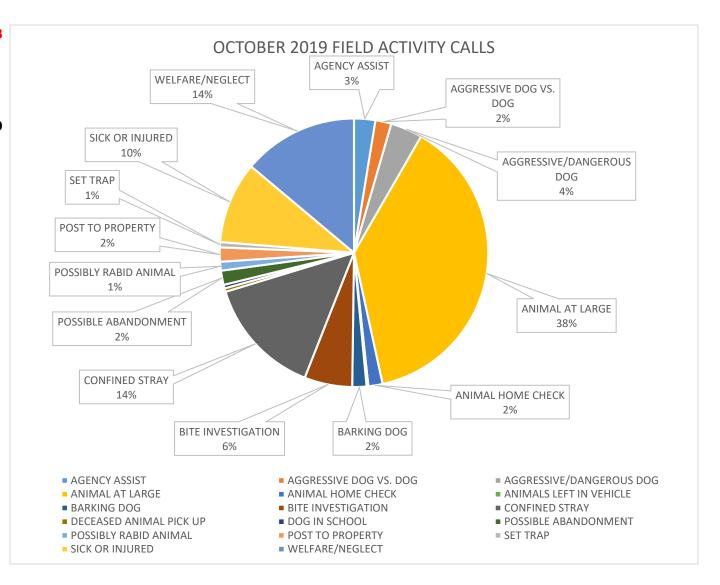
EUTHANASIA STATISTICS

Euthanasia	102
Cat/Kitten – Behavior	8
Cat/Kitten – Aggressive	2
Cat – Feral	15
Cat/Kitten – Injured	14
Cat/Kitten- Sick	36
Dog/Puppy – Aggressive	10
Dog/Puppy – Behavior	3
Dog/puppy - Sick	5
Dog/Puppy – Space	5
Dog – Owner Requested	4
Dog/Puppy - Feral	Ω



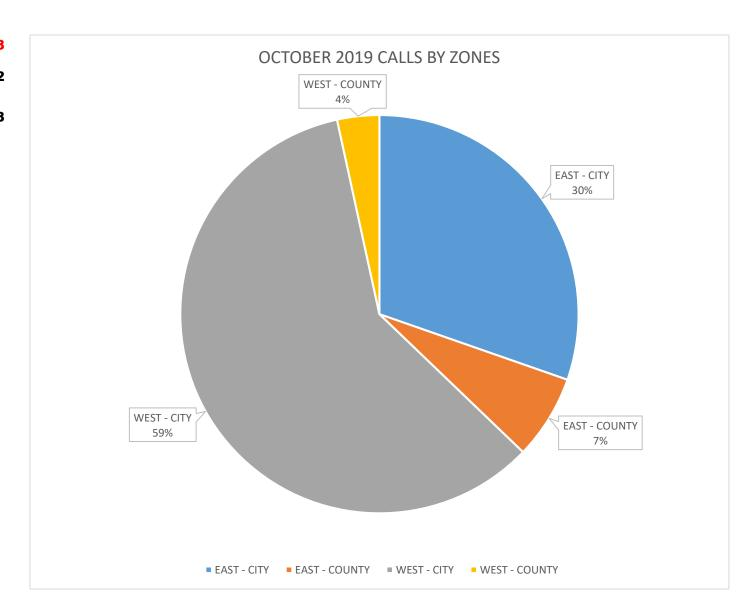
OFFICER ACTIVITY STATISTICS

Activity Calls	468
Agency Assist	12
Aggressive Dog vs. Dog	9
Aggressive/Dangerous Dog.	18
Animal At Large	179
Animal Home Check	8
Animals Left in Vehicle	1
Barking Dog	8
Bite Investigation	27
Confined Stray	67
Deceased Animal Pickup	2
Dog in School	2
Possible Abandonment	8
Possibly Rabid Animal	5
Post to Property	8
Set Trap	3
Sick or Injured	46
Welfare/Neglect	65



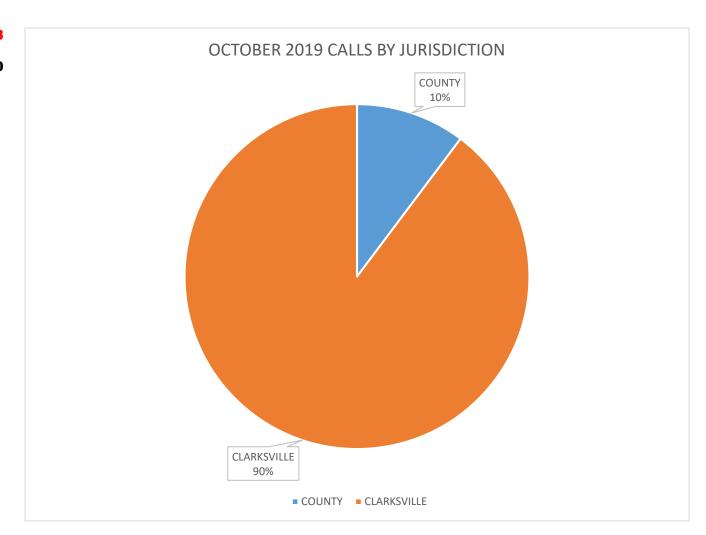
OFFICER ACTIVITY STATISTICS (Calls by Zones)

Jurisdiction Calls	468
East – City	142
East – County	32
West - City	278
West - County	16



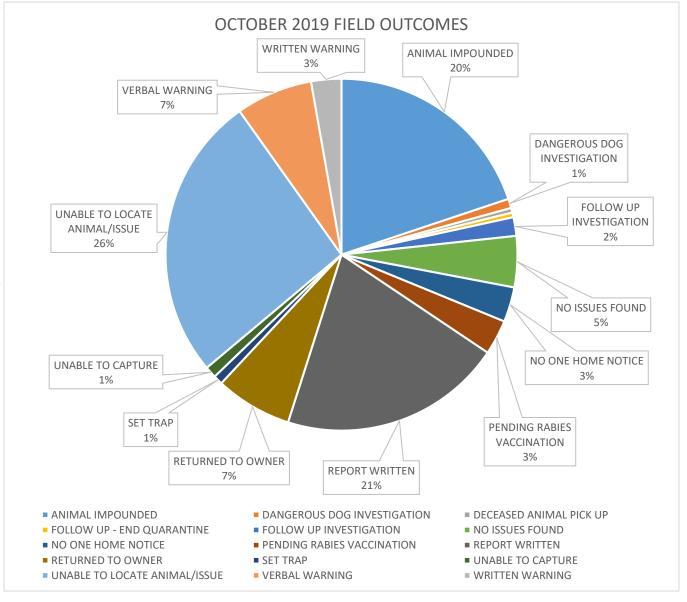
OFFICER ACTIVITY STATISTICS (Calls by Jurisdiction)

Jurisdiction City/County	400
Clarksville City	420
County	48



SHELTER NOTES

Officer Field Activity	468
Animal Impounded	93
Dangerous Dog Investigation	4
Deceased Animal Pickup	2
Follow Up – End Quarantine	2
Follow Up Investigation	8
No Issues Found	22
No One Home Notice	15
Pending Rabies Vaccination	15
Report Written	96
Returned to Owner	33
Set Trap	4
Unable to Capture	5
Unable to Locate Animal/Issue	123
Verbal Warning	33
Written Warning	13



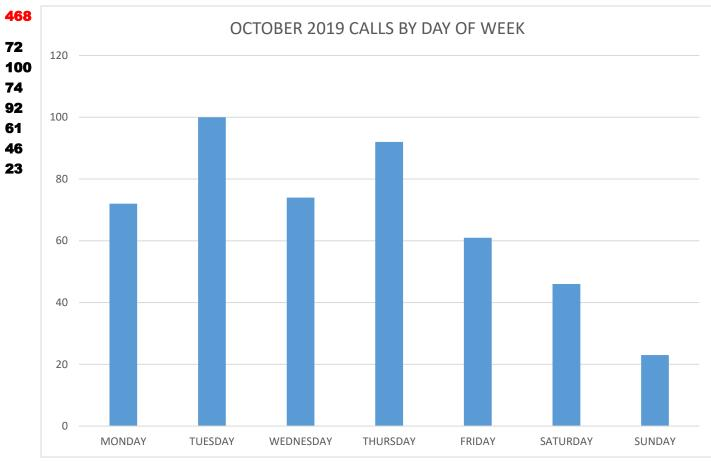
SHELTER NOTES

Calls by Day of Week	468
Monday	72
Tuesday	100
Wednesday	74
Thursday	92
Friday	61

Saturday.....

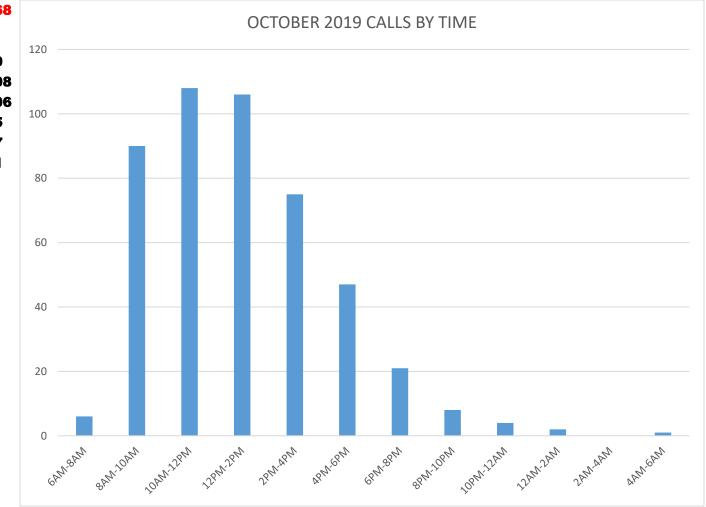
Sunday.....

46



SHELTER NOTES

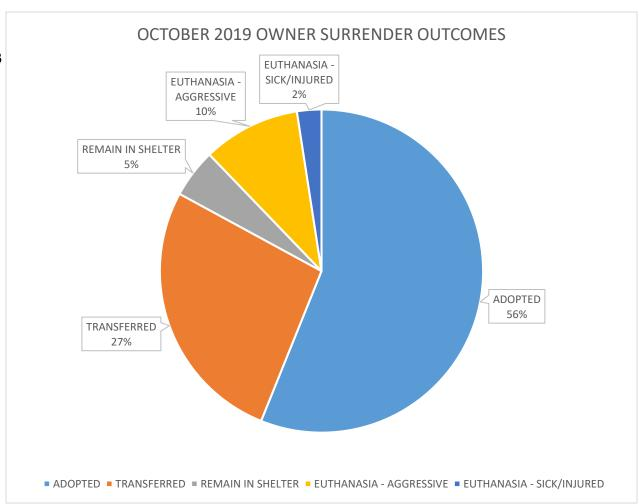
Calls by Time of Day	468
6AM TO 8AM	6
8AM TO 10AM	90
10AM TO 12PM	108
12PM TO 2PM	106
2PM TO 4PM	75
4PM TO 6PM	47
6PM TO 8PM	21
8PM TO 10PM	8
10PM TO 12AM	4
12AM TO 2AM	2
2AM TO 4AM	0
4AM TO 6AM	1



SHELTER NOTES

Beginning September 1st, 2018 our new Owner Surrender Policy was instituted at Montgomery County Animal Care and Control. The below figures will represent the number of pets that were owner surrendered and their subsequent outcome after being surrendered to the shelter. This number does not represent the number of pets that are diverted from entering the shelter.

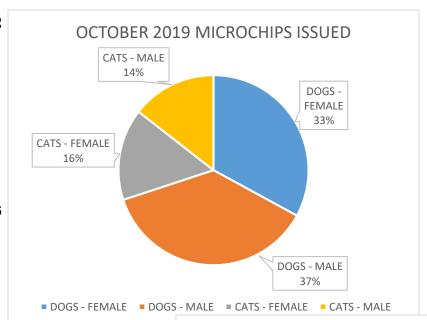
Owner Surrenders	4
Adopted	23
Transferred/Rehomed	1
Remain in Shelter	2
Foster	0
Euthanasia – Owner Requested	9
Euthanasia – Aggressive	4
Euthanasia – Sick/Injured	1
Euthanasia – Space	0
Reclaimed	0

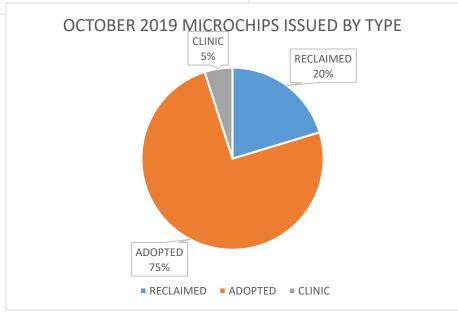


SHELTER NOTES

Beginning on September 1st, 2018, Montgomery County Animal Care and Control instituted a new policy requiring all dogs and cats that are adopted or reclaimed at our facility must be implanted with a microchip tracking device.

Microchips Issued	182
Dogs – Female	57
Dogs – Male	64
Cats – Female	31
Cats – Male	29
Reclaims	37
Adoption	136
Microchip Clinic	9





SHELTER NOTES

Beginning September 1st, 2018 we will be instituting the new Owner Surrender Policy and mandatory microchipping through the shelter. The figures below represent a running total from January 1st, 2018 to July 31st 2018. We will be running a month to month comparison to the 2017 figures at the conclusion of this calendar year.

	Jan.	Feb.	Mar.	Apr.	May	Jun.	Jul.	Aug.	Sept.	Oct.	Nov.	Dec.	Total 2018	Trend
Owner Surrenders	59	67	80	102	101	111	92	94	39	40	46	27	858	
Stray Dogs/Puppy's	117	126	126	140	150	131	121	131	129	158	154	156	1,639	
Stray Cats/Kittens	60	70	73	89	156	157	166	138	115	166	102	62	1,354	
Call for Service	464	419	469	505	494	394	357	423	383	427	469	412	5,216	
Euthanasia Dog	25	57	29	27	43	43	33	36	33	33	22	35	416	
Euthanasia Cat	18	31	23	16	81	95	121	117	74	76	41	25	718	
Microchips Issued	N/A	N/A	N/A	N/A	N/A	N/A	N/A	N/A	117	177	132	128	554	
LIVE RELEASE RATE	2018													
TOTAL RATE	82%	77%	84%	85%	65%	80%	56%	67%	69%	71%	77%	81%	74%	
DOGS	86%	80%	86%	87%	80%	85%	79%	80%	75%	84%	84%	81%	82%	
CATS	74%	73%	76%	82%	41%	52%	41%	56%	62%	57%	69%	82 %	64%	
Owner Surrenders	48	60	47	83	78	38	34	55	58	41			450	540
Stray Dogs/Puppy's	130	135	178	144	149	154	184	184	136	170			1,244	1,492
Stray Cats/Kittens	69	41	42	67	189	229	191	191	152	153			981	1,177
Call for Service	475	376	504	426	441	438	444	438	388	468			3,566	4,279
Euthanasia Dog	23	42	27	18	31	28	21	54	29	27			250	300
Euthanasia Cat	6	8	26	21	18	102	23	81	76	75			337	404
Microchips Issued	109	105	131	128	118	153	236	162	124	182			927	1,112
LIVE RELEASE RATE	89%	82%	83%	87%	85%	67%	91%	70%	74%	79%			81%	
DOGS	74%	79%	89%	92%	85%	87%	91%	81%	87%	88%			85%	
CATS	92%	90%	63%	75%	85%	49%	90%	51%	55%	70%			76%	