
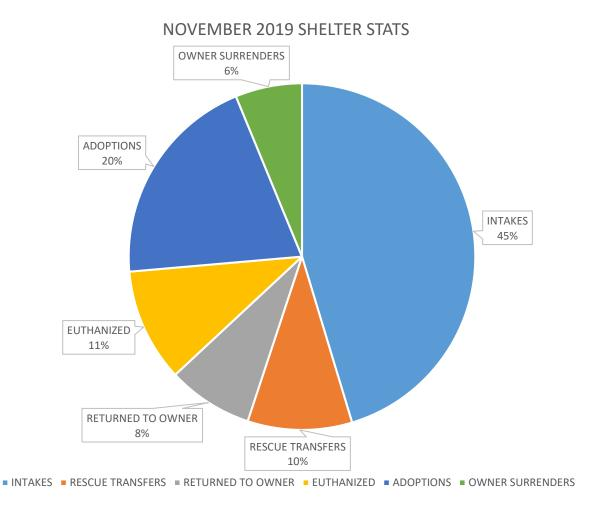


November 2019 Animal Care and Control Stats



Officer Field Activity and Intake/Adoption Statistics

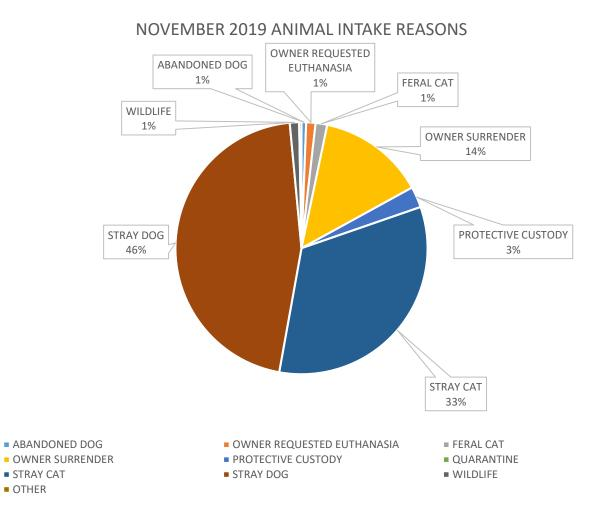




NOVEMBER 2019 MONTGOMERY COUNTY ANIMAL CARE AND CONTROL SHELTER STATS (ENTRY REASON)

OTHER

Entry Reason	335
Abandoned Dog	2
Owner Requested Euth	4
Feral Cat	5
Owner Surrender	46
Protective Custody	9
Quarantine	0
Stray Cat	111
Stray Dog	153
Wildlife	4
Other	1

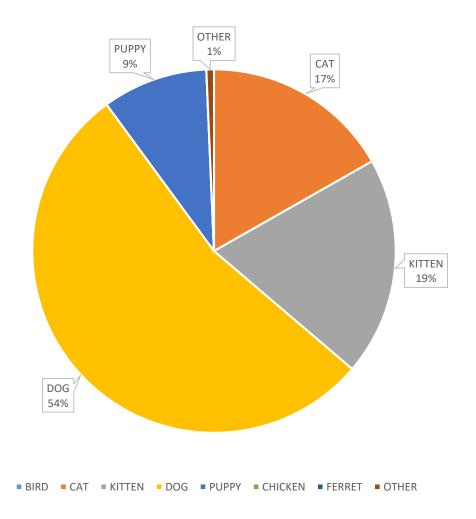


November 2019 Montgomery County Animal Care and Control

SHELTER ADOPTIONS BY SPECIES

Adoptions	149
Bird	0
Cat	25
Chicken	0
Dog	80
Ferret	0
Kittens	29
Puppies	14
Other	1

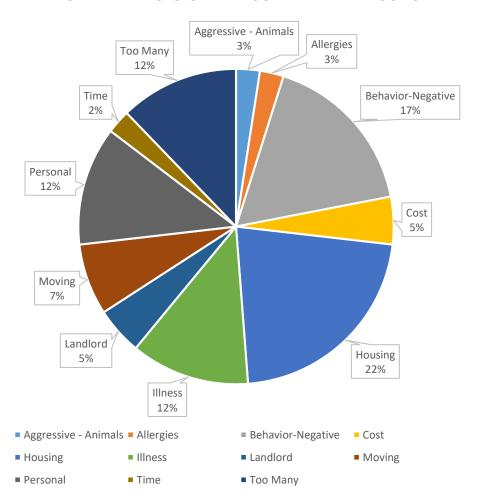
NOVEMBER 2019 ADOPTIONS



OWNER SURRENDER STATISTICS

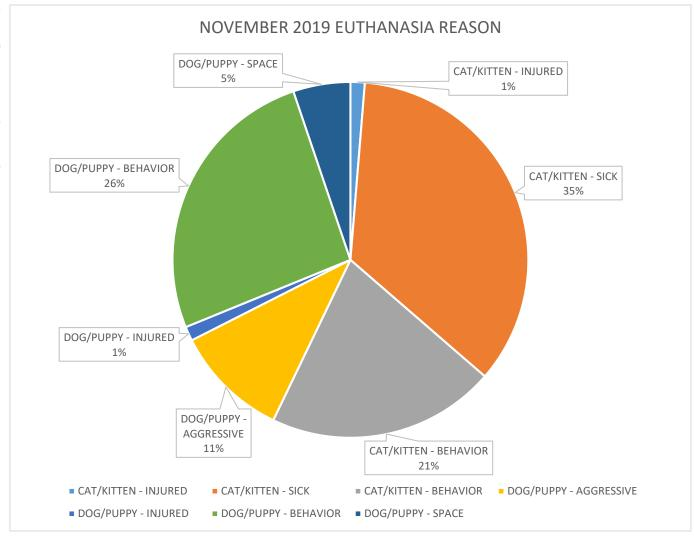
wner Surrenders	46
Too Many Pets	5
Personal	5
No Time	1
Housing	7
Cost	2
Moving	3
Illness	5
Children	0
Aggressive – People	0
Aggressive – Animals	1
Landlord	
House Soiling	2
Allergies	
Unwanted	
Behavior	

NOVEMBER 2019 OWNER SURRENDER REASONS



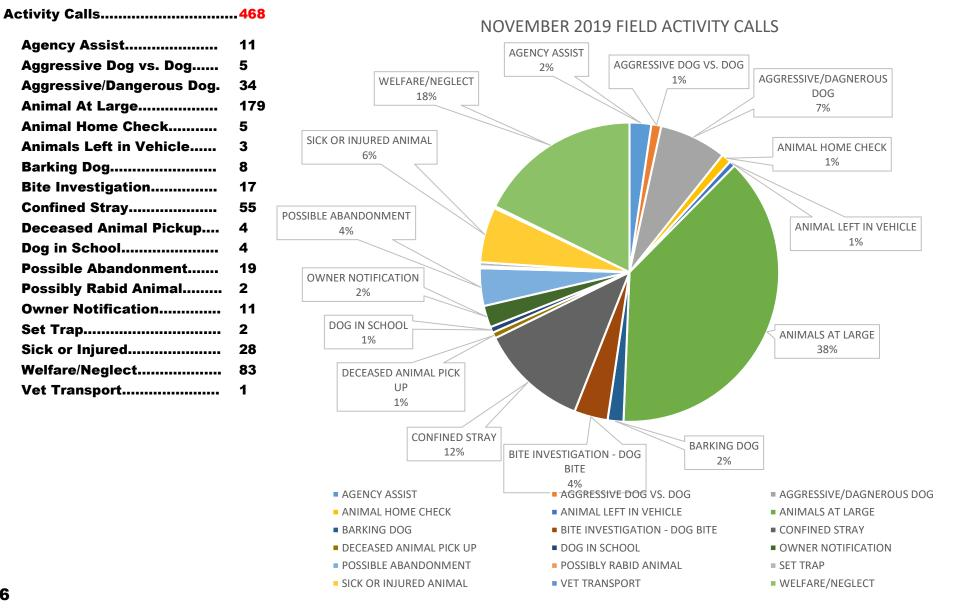
EUTHANASIA STATISTICS

Euthanasia	77
Cat/Kitten – Behavior	16
Cat/Kitten – Aggressive	0
Cat/Kitten – Feral	0
Cat/Kitten – Injured	1
Cat/Kitten- Sick	27
Dog/Puppy – Aggressive	8
Dog/Puppy – Behavior	20
Dog/puppy - Injured	1
Dog/Puppy – Space	4
Dog/Puppy – Feral	0



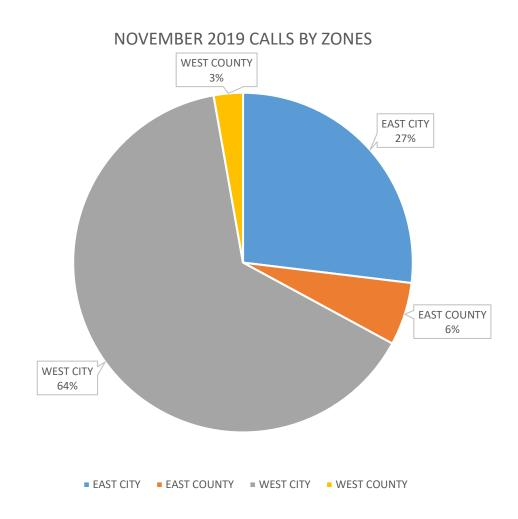
OFFICER ACTIVITY STATISTICS

•	
Agency Assist	11
Aggressive Dog vs. Dog	5
Aggressive/Dangerous Dog.	34
Animal At Large	179
Animal Home Check	5
Animals Left in Vehicle	3
Barking Dog	8
Bite Investigation	17
Confined Stray	55
Deceased Animal Pickup	4
Dog in School	4
Possible Abandonment	19
Possibly Rabid Animal	2
Owner Notification	11
Set Trap	2
Sick or Injured	28
Welfare/Neglect	83
Vet Transport	1



November 2019 Montgomery County Animal Care and Control Officer activity Statistics (Calls by Zones)

Jurisdiction Calls	468		
East – City	126		
East – County	28		
West - City	301		
West - County	13		



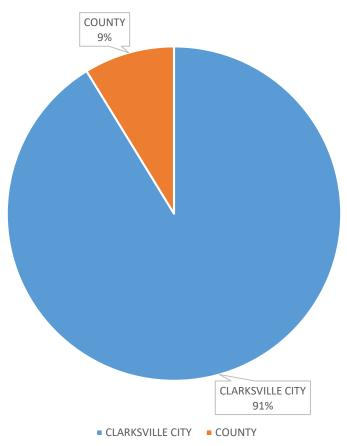
November 2019 Montgomery County Animal Care and Control Officer activity Statistics (Calls by Jurisdiction)

Jurisdiction	City/County	468
---------------------	-------------	-----

 Clarksville City......
 427

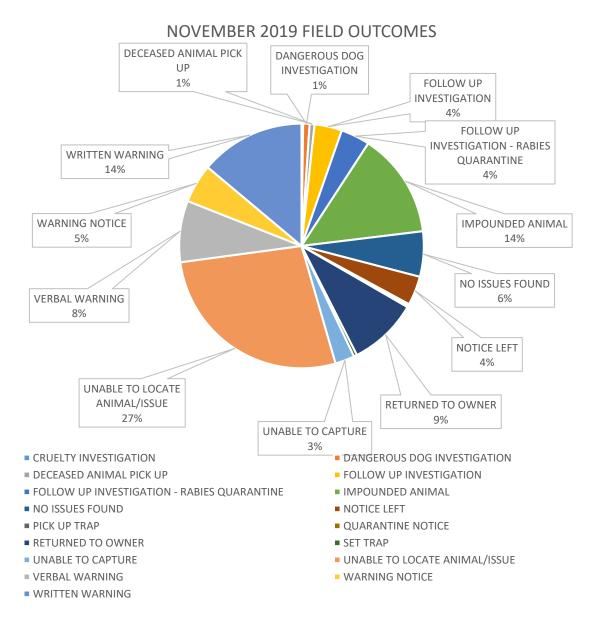
 County......
 41

NOVEMBER 2019 CALLS BY JURISDICTION



SHELTER NOTES

Officer Field Activity	468
Animal Impounded	93
Dangerous Dog Investigation	4
Deceased Animal Pickup	2
Follow Up – End Quarantine	2
Follow Up Investigation	8
No Issues Found	22
No One Home Notice	15
Pending Rabies Vaccination	15
Report Written	96
Returned to Owner	33
Set Trap	4
Unable to Capture	5
Unable to Locate Animal/Issue	123
Verbal Warning	33
Written Warning	13



SHELTER NOTES

Calls by Day of Week...... 468

 Monday.......
 79

 Tuesday......
 83

 Wednesday......
 58

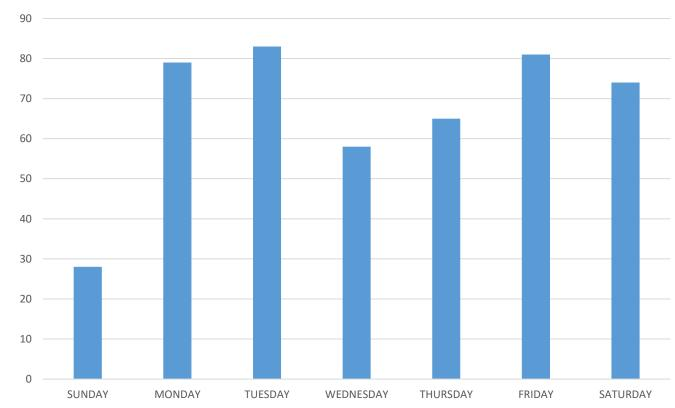
 Thursday......
 65

 Friday......
 81

 Saturday......
 74

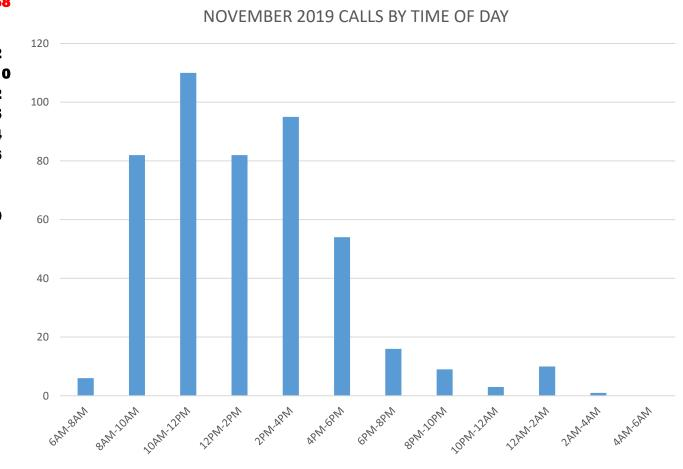
 Sunday......
 28

NOVEMBER 2019 CALLS BY DAY OF WEEK



SHELTER NOTES

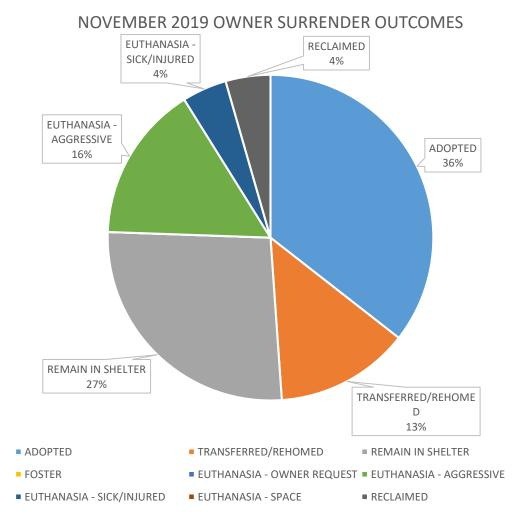
Calls by Time of Day	468
6AM TO 8AM	6
8AM TO 10AM	82
10AM TO 12PM	110
12PM TO 2PM	82
2PM TO 4PM	95
4PM TO 6PM	54
6PM TO 8PM	16
8PM TO 10PM	9
10PM TO 12AM	3
12AM TO 2AM	10
2AM TO 4AM	1
4AM TO 6AM	0



SHELTER NOTES

Beginning September 1st, 2018 our new Owner Surrender Policy was instituted at Montgomery County Animal Care and Control. The below figures will represent the number of pets that were owner surrendered and their subsequent outcome after being surrendered to the shelter. This number does not represent the number of pets that are diverted from entering the shelter.

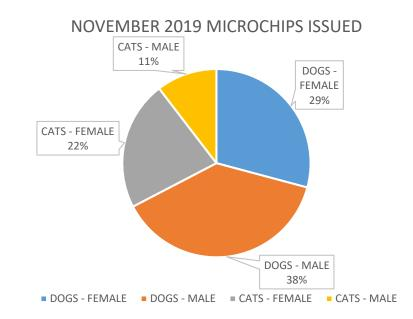
Owner Surrenders	46
Adopted	16
Transferred/Rehomed	6
Remain in Shelter	12
Foster	0
Euthanasia – Owner Requested	0
Euthanasia – Aggressive	7
Euthanasia – Sick/Injured	2
Euthanasia – Space	0
Reclaimed	3



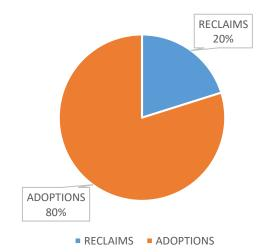
SHELTER NOTES

Beginning on September 1st, 2018, Montgomery County Animal Care and Control instituted a new policy requiring all dogs and cats that are adopted or reclaimed at our facility must be implanted with a microchip tracking device.

licrochips Issued	144
Dogs – Female	42
Dogs – Male	55
Cats – Female	32
Cats - Male	15
Reclaims	29
Adoption	115
Microchip Clinic	0



NOVEMBER 2019 MICROCHIPS ISSUED BY REASON



SHELTER NOTES

Beginning September 1st, 2018 we will be instituting the new Owner Surrender Policy and mandatory microchipping through the shelter. The figures below represent a running total from January 1st, 2018 to July 31st 2018. We will be running a month to month comparison to the 2017 figures at the conclusion of this calendar year.

	Jan.	Feb.	Mar.	Apr.	May	Jun.	Jul.	Aug.	Sept.	Oct.	Nov.	Dec.	Total 2018	Trend
Owner Surrenders	59	67	80	102	101	111	92	94	39	40	46	27	858	
Stray Dogs/Puppy's	117	126	126	140	150	131	121	131	129	158	154	156	1,639	
Stray Cats/Kittens	60	70	73	89	156	157	166	138	115	166	102	62	1,354	
Call for Service	464	419	469	505	494	394	357	423	383	427	469	412	5,216	
Euthanasia Dog	25	57	29	27	43	43	33	36	33	33	22	35	416	
Euthanasia Cat	18	31	23	16	81	95	121	117	74	76	41	25	718	
Microchips Issued	N/A	N/A	N/A	N/A	N/A	N/A	N/A	N/A	117	177	132	128	554	
LIVE RELEASE RATE	2018													
TOTAL RATE	82%	77%	84%	85%	65%	80%	56%	67%	69%	71%	77 %	81%	74%	
DOGS	86%	80%	86%	87 %	80%	85 %	79%	80%	75%	84%	84%	81%	82 %	
CATS	74%	73 %	76%	82%	41%	52%	41%	56%	62%	57%	69%	82%	64%	
Owner Surrenders	48	60	47	83	78	38	34	55	58	41	46		496	541
Stray Dogs/Puppy's	130	135	178	144	149	154	184	184	136	170	153		1,397	1,524
Stray Cats/Kittens	69	41	42	67	189	229	191	191	152	153	111		1,092	1,191
Call for Service	475	376	504	426	441	438	444	438	388	468	468		4,034	4,400
Euthanasia Dog	23	42	27	18	31	28	21	54	29	27	33		283	308
Euthanasia Cat	6	8	26	21	18	102	23	81	76	75	44		381	415
Microchips Issued	109	105	131	128	118	153	236	162	124	182	144		1,071	1,168
LIVE RELEASE RATE	89%	82%	83%	87%	85%	67%	91%	70%	74%	79%	80%		81%	
DOGS	74%	79%	89%	92%	85%	87%	91%	81%	87%	88%	85%		85%	
CATS	92%	90%	63%	75%	85%	49%	90%	51%	55%	70%	73%		73%	