

May 2019 Animal Care and Control Stats

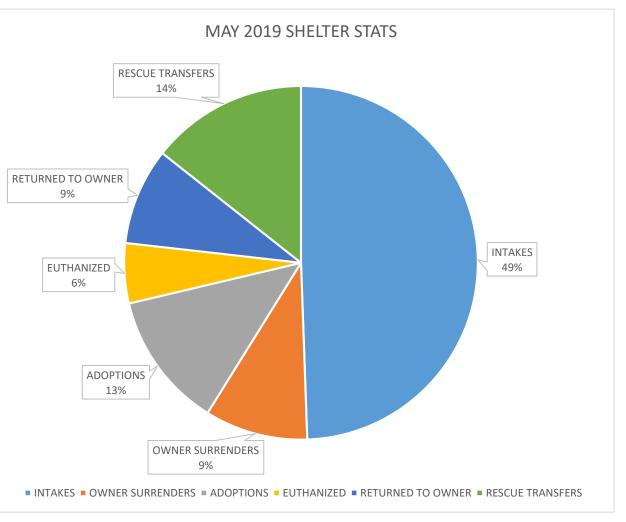


Officer Field Activity and Intake/Adoption Statistics

| Activity Calls | 440 |
|------------------------|-------|
| Intake | 441 |
| Dogs | 195 |
| Cats | 240 |
| Other | 4 |
| Wildlife | 1 |
| Return To Owner | 79 |
| Dogs | 73 |
| Puppies | 0 |
| Cats | 6 |
| Rescue/Transferred | 128 |
| Live Releases | 318 |
| Adoption | 111 |
| Dog | 68 |
| Puppies | 15 |
| Cat | 15 |
| Kittens | 4 |
| Other | 8 |
| Euthanasia | 49 |
| Dog | 31 |
| Cat | 18 |
| Visitors | 1,672 |
| Volunteers | 120 |
| Incoming Calls Fielded | 3,020 |

Activity Calls.....

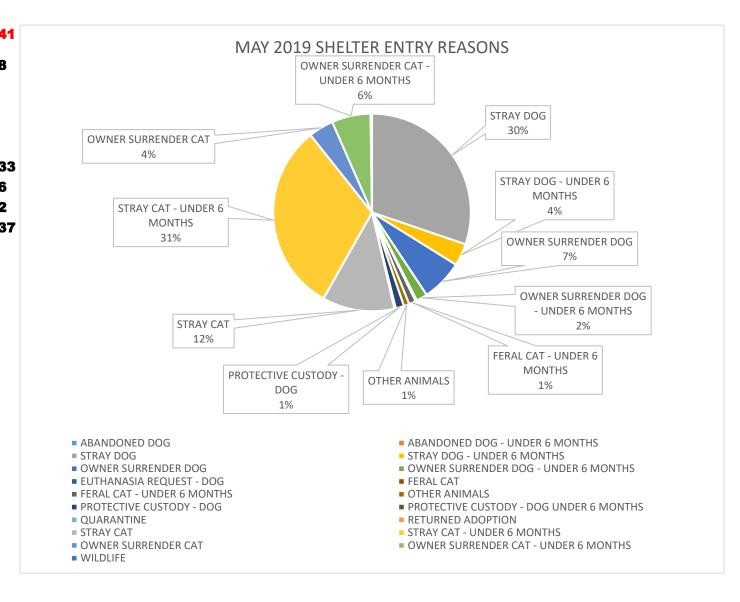
440



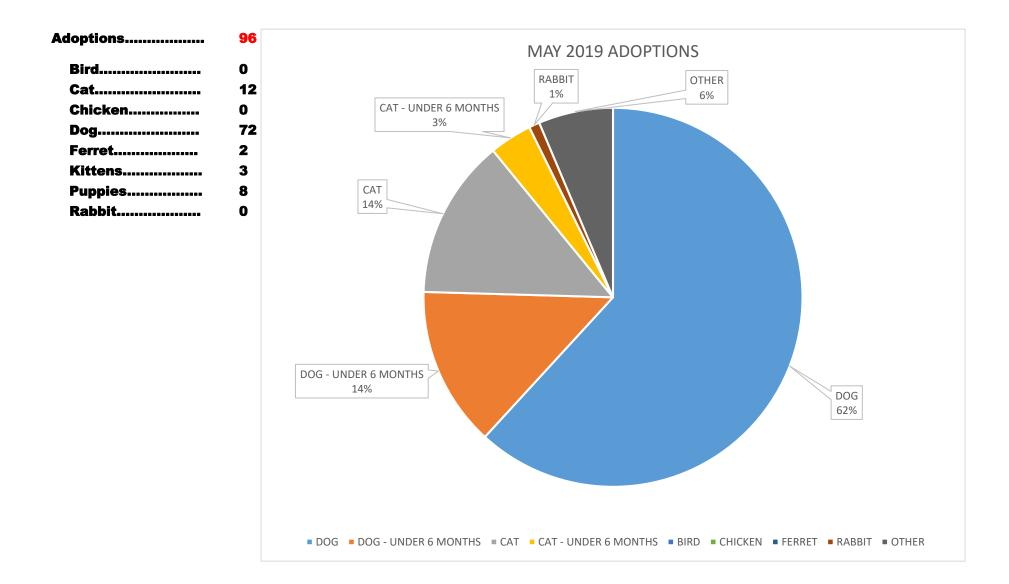
1

SHELTER STATS (ENTRY REASON)

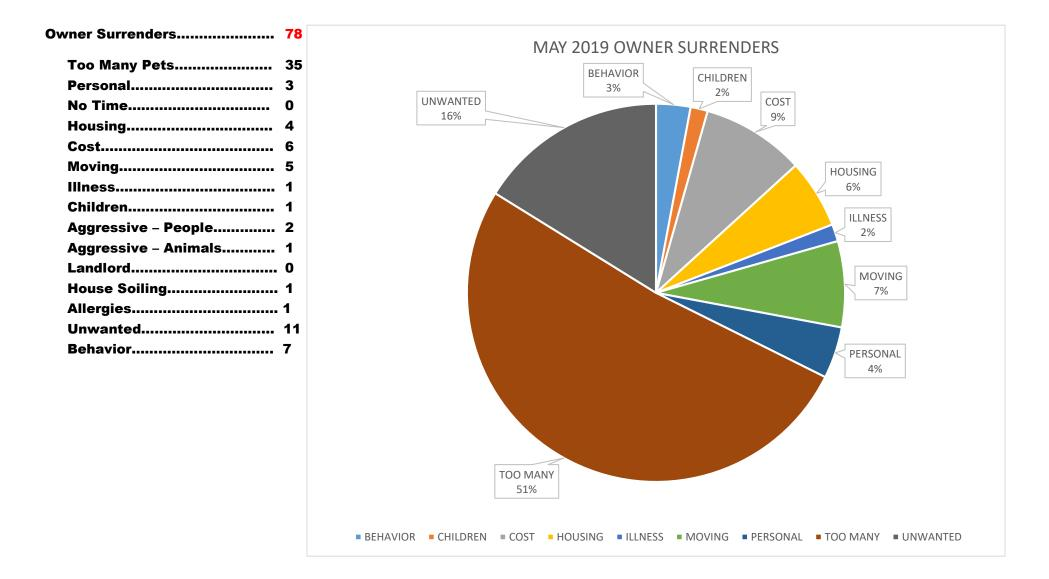
| Entry Reason | 44 |
|--------------------------|----|
| Owner Surrender | 78 |
| Biting/Quarantine | 1 |
| Protective Custody | 7 |
| Died | 0 |
| Abandoned | 0 |
| Stray Dog | 13 |
| Stray Dog – Under 6 Mos. | 16 |
| Stray Cat | 52 |
| Stray Cat – Under 6 Mos | 13 |
| Euth Request | 1 |
| Feral Cat | 5 |
| Adoption Return | 0 |
| Wildlife | 1 |
| Other | 4 |
| | |



SHELTER ADOPTIONS BY SPECIES



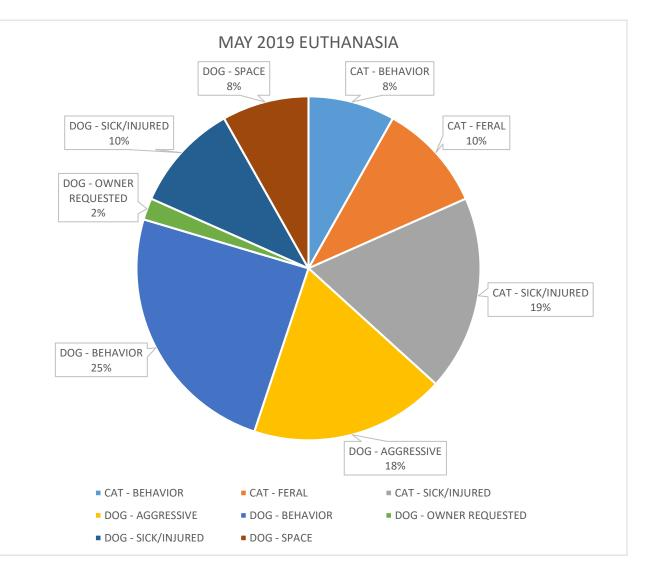
OWNER SURRENDER STATISTICS



EUTHANASIA STATISTICS

Euthanasia..... 49

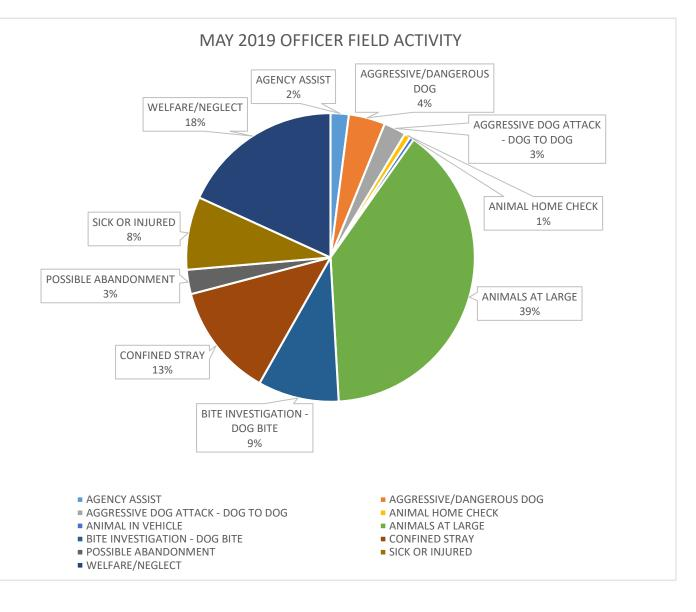
| Cat/Kitten Behavior | 4 |
|----------------------------|----|
| Dog/Puppy Behavior | 12 |
| Cat – Feral | 5 |
| Cat/Kitten Sick or Injured | 9 |
| Dog/Puppy Sick or Injured | 5 |
| Dog/Puppy Aggressive | 9 |
| Dog/Puppy Space | 4 |
| Cat – Owner Requested | 0 |
| Dog – Owner Requested | 1 |



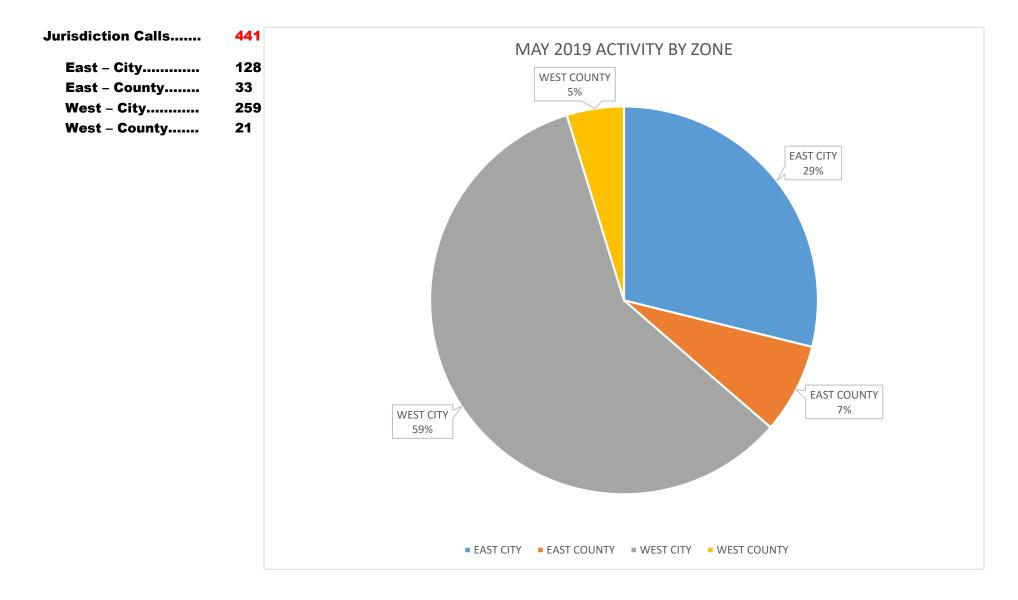
OFFICER ACTIVITY STATISTICS

| • | |
|--------------------------|-------|
| Aggressive/Dangerous Dog | 18 |
| Aggressive Dog to Dog | . 11 |
| Animal Home Check | . 3 |
| Animal Left in Vehicle | . 2 |
| Animals at Large | . 173 |
| Bite Investigation | . 40 |
| Confined Stray | . 56 |
| Assist Police | . 9 |
| Possible Abandonment | 12 |
| Possible Rabid Animal | 0 |
| Sick or Injured Animal | . 36 |
| Welfare/Neglect | . 80 |
| Dog in School | . 0 |
| Set Trap | . 0 |
| | |

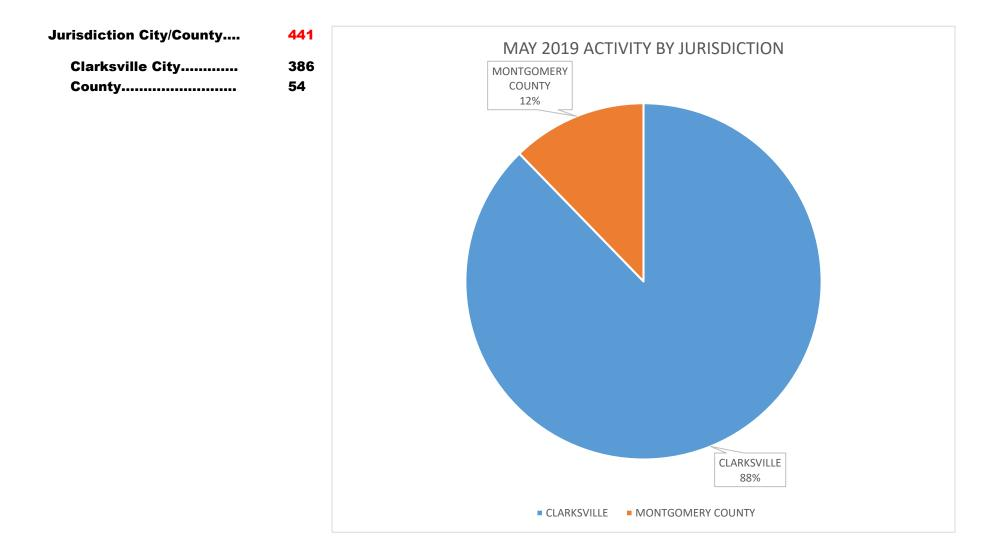
Activity Calls......441



OFFICER ACTIVITY STATISTICS (Calls by Zones)



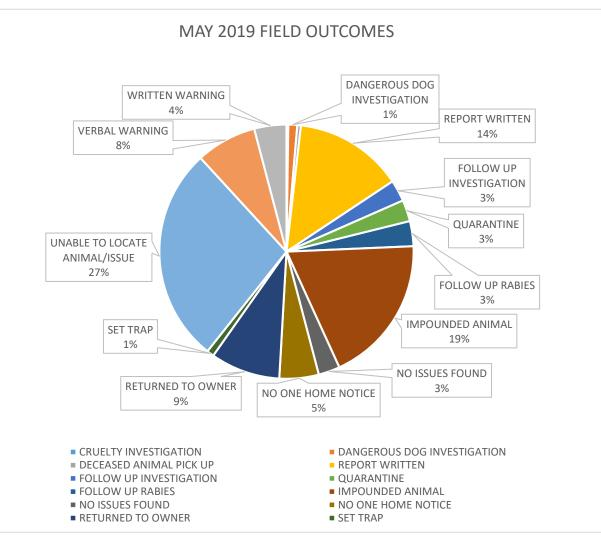
OFFICER ACTIVITY STATISTICS (Calls by Jurisdiction)

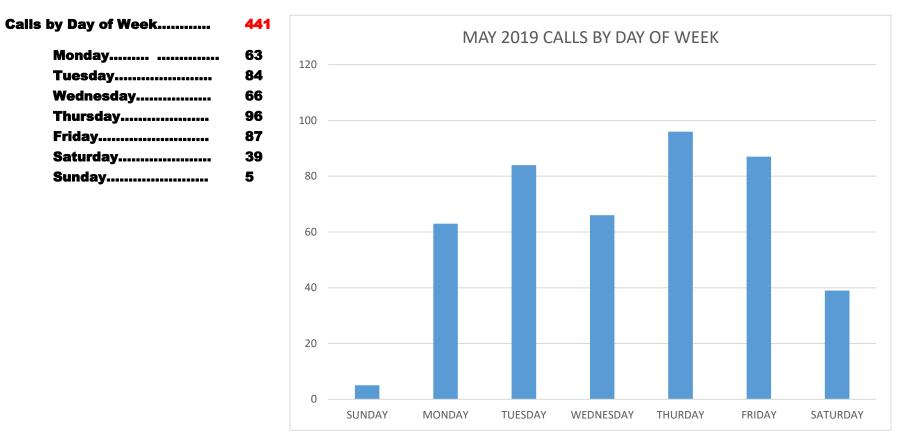


SHELTER NOTES

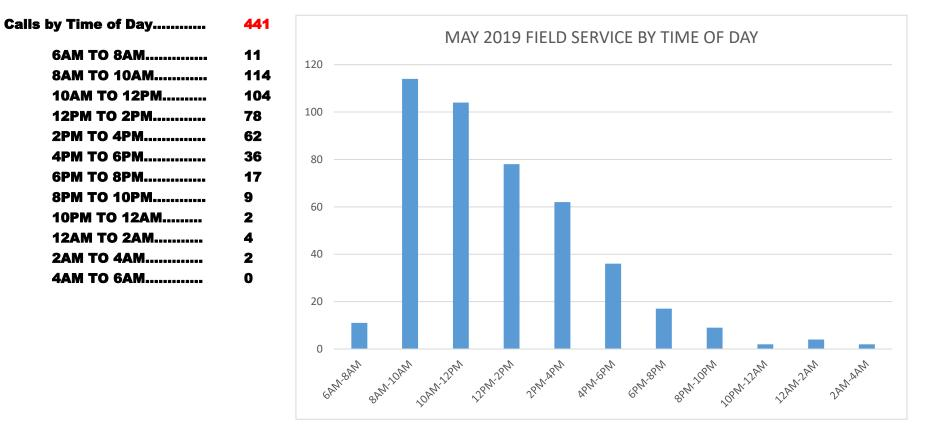
| No One Home Notice | 22 |
|-------------------------------|-----|
| Verbal Warning | 34 |
| Written Warning | 18 |
| Animal Impounded | 83 |
| Deceased Animal Pickup | 2 |
| Returned to Owner | 39 |
| Report Written | 61 |
| No Issues Found | 12 |
| Unable to Locate Animal/Issue | 121 |
| Follow Up | 26 |
| Cruelty Investigation | 1 |
| Dangerous Dog Investigation | 5 |
| Set Trap | 4 |
| | |

Officer Field Activity...... 441





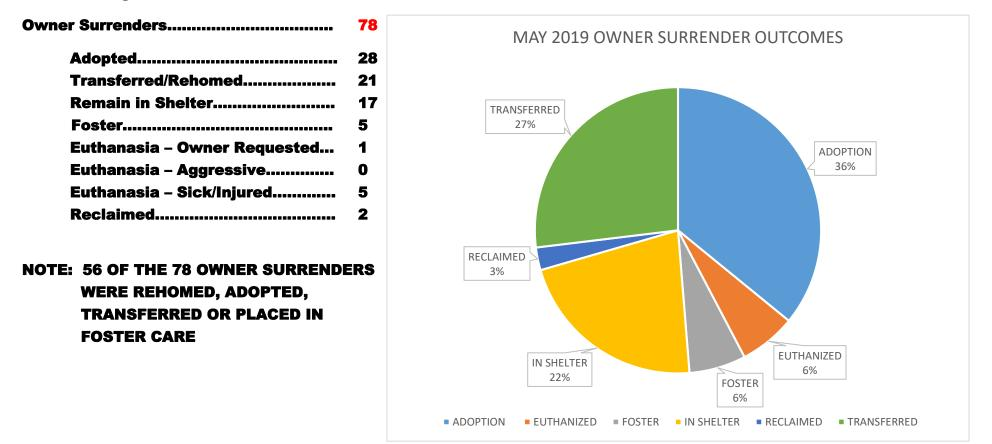
SHELTER NOTES



SHELTER NOTES

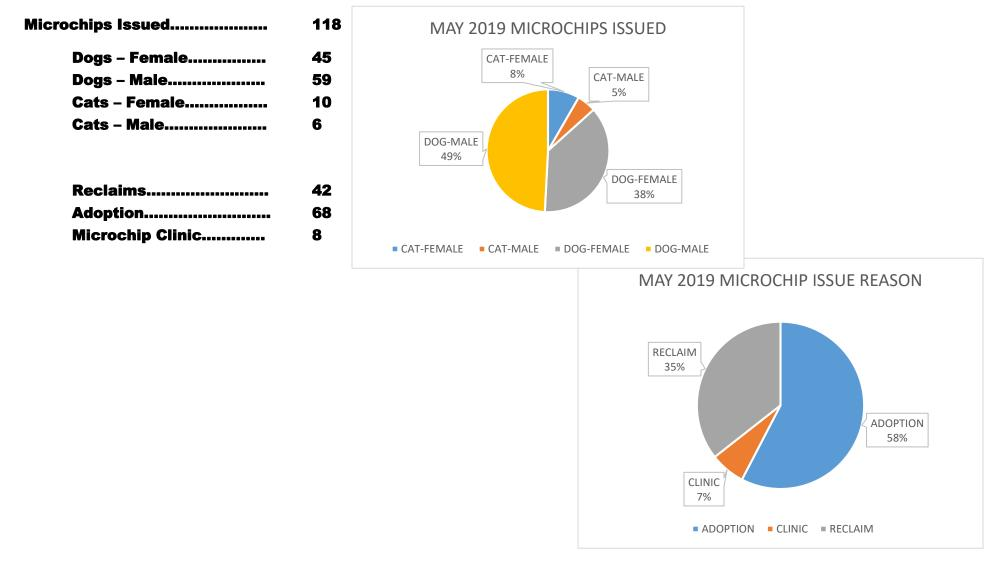
SHELTER NOTES

Beginning September 1st, 2018 our new Owner Surrender Policy was instituted at Montgomery County Animal Care and Control. The below figures will represent the number of pets that were owner surrendered and their subsequent outcome after being surrendered to the shelter. This number does not represent the number of pets that are diverted from entering the shelter.



SHELTER NOTES

Beginning on September 1st, 2018, Montgomery County Animal Care and Control instituted a new policy requiring all dogs and cats that are adopted or reclaimed at our facility must be implanted with a microchip tracking device.



SHELTER NOTES

Beginning September 1st, 2018 we will be instituting the new Owner Surrender Policy and mandatory microchipping through the shelter. The figures below represent a running total from January 1st, 2018 to July 31st 2018. We will be running a month to month comparison to the 2017 figures at the conclusion of this calendar year.

| | Jan. | Feb. | Mar. | Apr. | May | Jun. | Jul. | Aug. | Sept. | Oct. | Nov. | Dec. | Total 2018 | Trend |
|--------------------------|------|------|------|------|-----|------|------|------|-------|------|------|------|------------|-------|
| Owner Surrenders | 59 | 67 | 80 | 102 | 101 | 111 | 92 | 94 | 39 | 40 | 46 | 27 | 858 | |
| Stray Dogs/Puppy's | 117 | 126 | 126 | 140 | 150 | 131 | 121 | 131 | 129 | 158 | 154 | 156 | 1,639 | |
| Stray Cats/Kittens | 60 | 70 | 73 | 89 | 156 | 157 | 166 | 138 | 115 | 166 | 102 | 62 | 1,354 | |
| Call for Service | 464 | 419 | 469 | 505 | 494 | 394 | 357 | 423 | 383 | 427 | 469 | 412 | 5,216 | |
| Euthanasia Dog | 25 | 57 | 29 | 27 | 43 | 43 | 33 | 36 | 33 | 33 | 22 | 35 | 416 | |
| Euthanasia Cat | 18 | 31 | 23 | 16 | 81 | 95 | 121 | 117 | 74 | 76 | 41 | 25 | 718 | |
| Microchips Issued | N/A | N/A | N/A | N/A | N/A | N/A | N/A | N/A | 117 | 177 | 132 | 128 | 554 | |
| Owner Surrenders | 48 | 60 | 47 | 83 | 78 | | | | | | | | 316 | 758 |
| Stray Dogs/Puppy's | 130 | 135 | 178 | 144 | 149 | | | | | | | | 736 | 1,766 |
| Stray Cats/Kittens | 69 | 41 | 42 | 67 | 189 | | | | | | | | 408 | 979 |
| Call for Service | 475 | 376 | 504 | 426 | 441 | | | | | | | | 2,222 | 5,332 |
| Euthanasia Dog | 23 | 42 | 27 | 18 | 31 | | | | | | | | 141 | 338 |
| Euthanasia Cat | 6 | 8 | 26 | 21 | 18 | | | | | | | | 79 | 189 |
| Microchips Issued | 109 | 105 | 131 | 128 | 118 | | | | | | | | 591 | 1,418 |
| LIVE RELEASE RATE | 89% | 82% | 83% | 87% | 85% | | | | | | | | 85.2% | |
| DOGS | 74% | 79% | 89% | 92% | 85% | | | | | | | | 84% | |
| CATS | 92% | 90% | 63% | 75% | 85% | | | | | | | | 81% | |