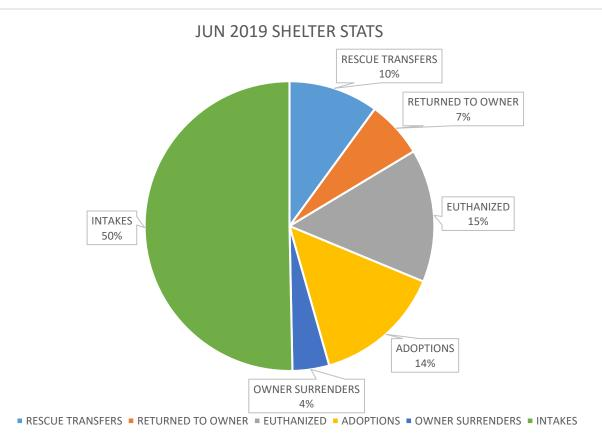


June 2019 Animal Care and Control Stats



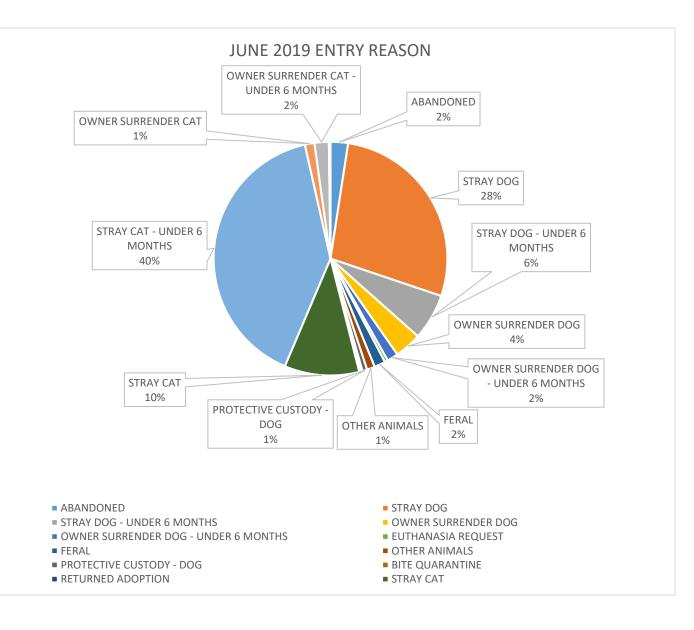
Officer Field Activity and Intake/Adoption Statistics

Activity Calls	438
Intake	454
Dogs	197
Cats	251
Other	5
Wildlife	1
Return To Owner	59
Dogs	54
Puppies	0
Cats	5
Rescue/Transferred	93
Live Releases	290
Adoption	133
Dog	79
Puppies	14
Cat	17
Kittens	20
Other	3
Euthanasia	138
Dog	28
Cat	110
Visitors	1,469
Incoming Calls Fielded	2,820



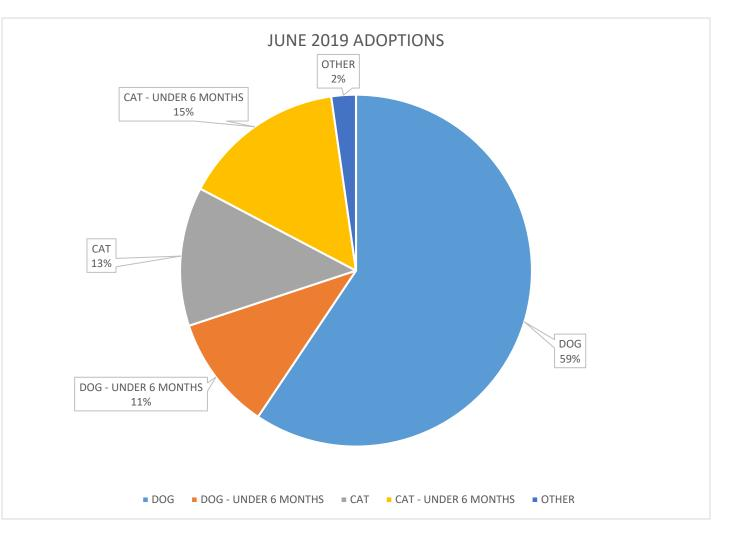
SHELTER STATS (ENTRY REASON)

Entry Reason	454
Owner Surrender	38
Biting/Quarantine	1
Protective Custody	3
Died	0
Abandoned	11
Stray Dog	126
Stray Dog – Under 6 Mos.	29
Stray Cat	47
Stray Cat – Under 6 Mos	182
Euth Request	2
Feral Cat	7
Adoption Return	0
Wildlife	1
Other	5



SHELTER ADOPTIONS BY SPECIES

Adoptions	133
Bird	0
Cat	17
Chicken	0
Dog	79
Ferret	0
Kittens	20
Puppies	14
Guinea Pigs	3

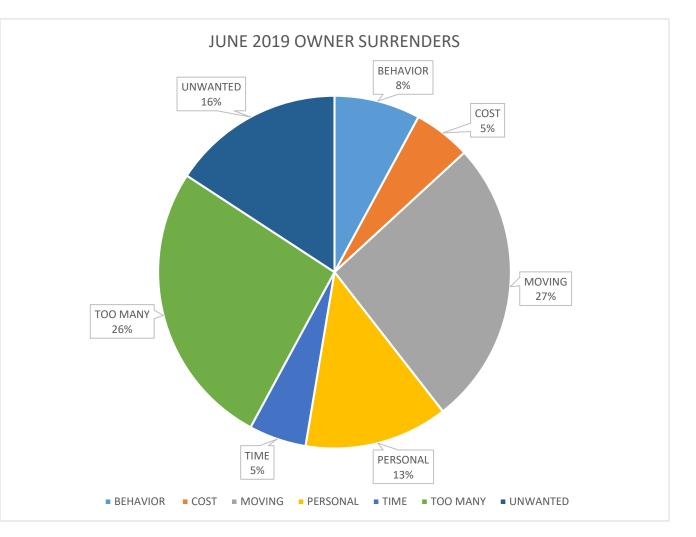


OWNER SURRENDER STATISTICS

Owner Surrenders	30
Too Many Pets	10
Personal	5
No Time	2
Housing	0
Cost	2
Moving	10
Illness	0
Children	0
Aggressive – People	0
Aggressive – Animals	0
Landlord	0
House Soiling	0
Allergies	0
Unwanted	
Behavior	3

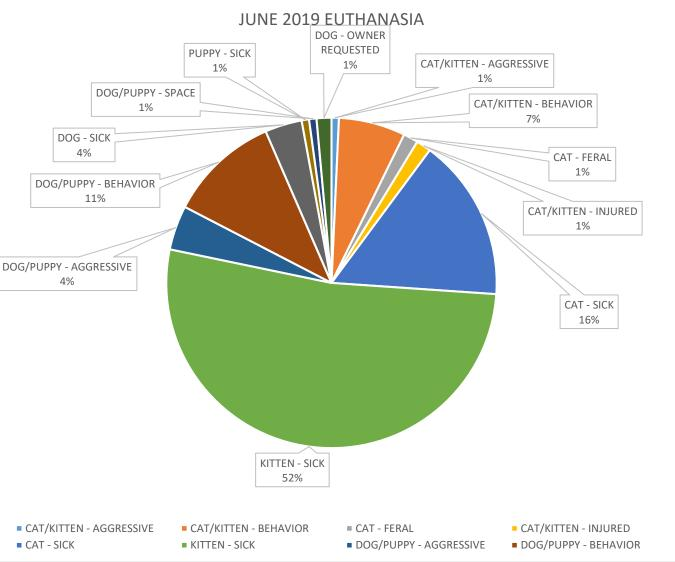
Owner Surrenders

38



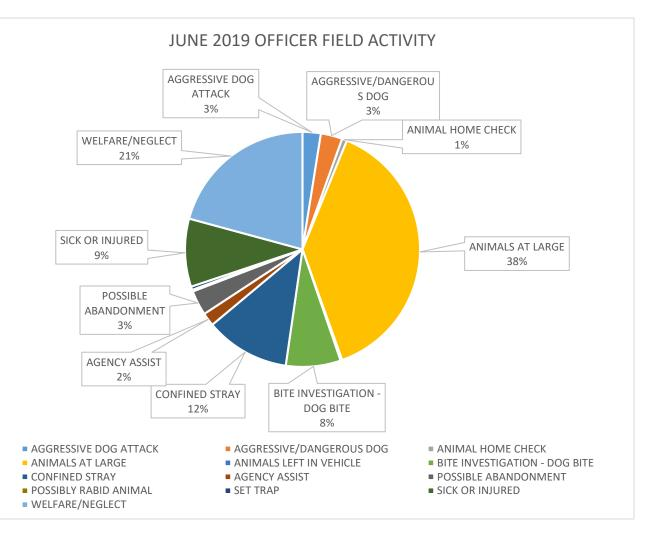
EUTHANASIA STATISTICS



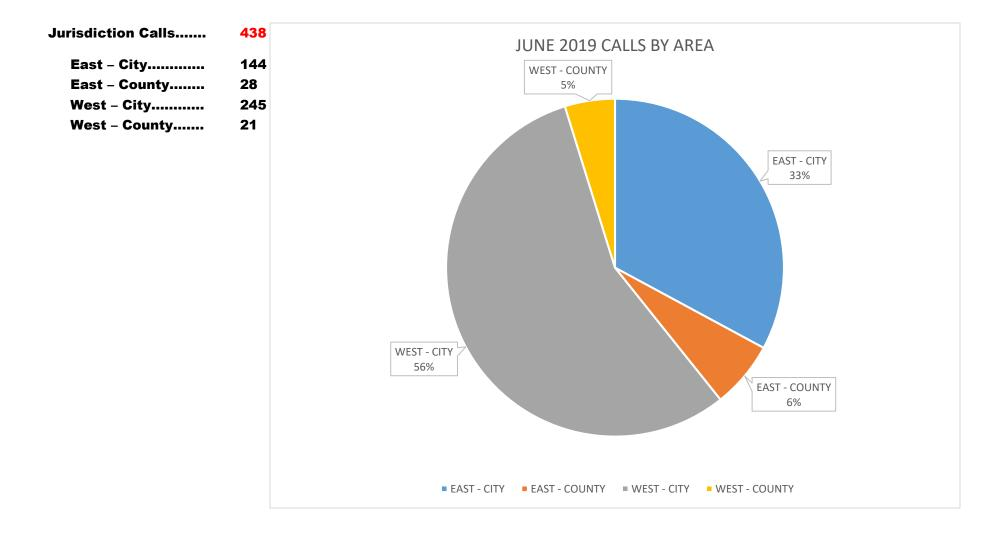


OFFICER ACTIVITY STATISTICS

Activity Calls	.438
Aggressive/Dangerous Dog	13
Aggressive Dog to Dog	11
Animal Home Check	3
Animal Left in Vehicle	1
Animals at Large	168
Bite Investigation	33
Confined Stray	51
Assist Police	8
Possible Abandonment	15
Possible Rabid Animal	1
Sick or Injured Animal	41
- Welfare/Neglect	
Dog in School	0
Set Trap	2

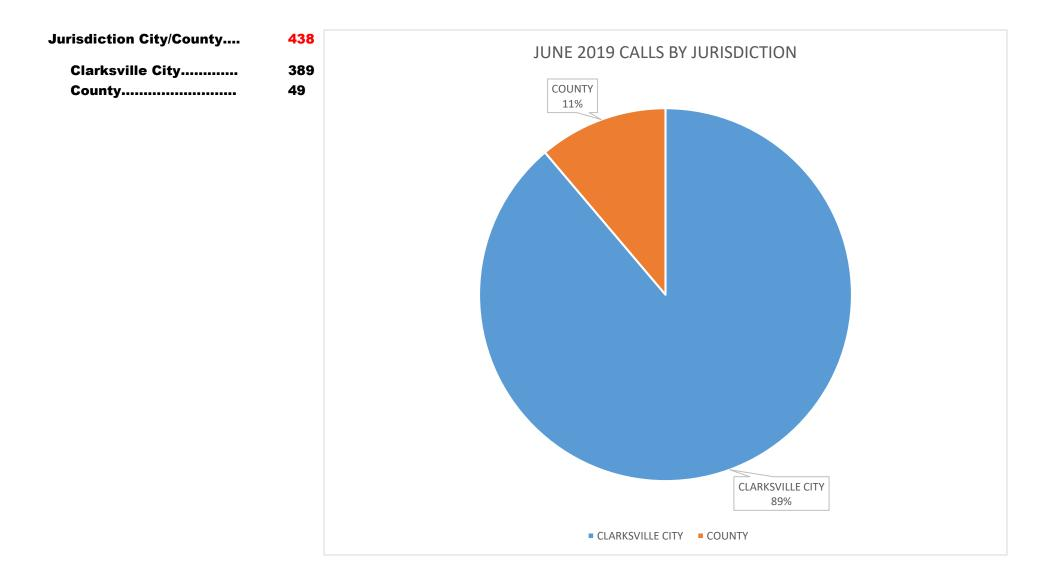


OFFICER ACTIVITY STATISTICS (Calls by Zones)

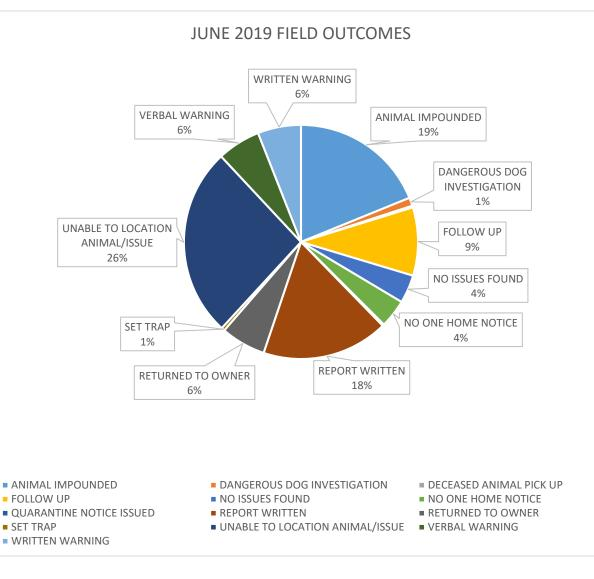


7

OFFICER ACTIVITY STATISTICS (Calls by Jurisdiction)



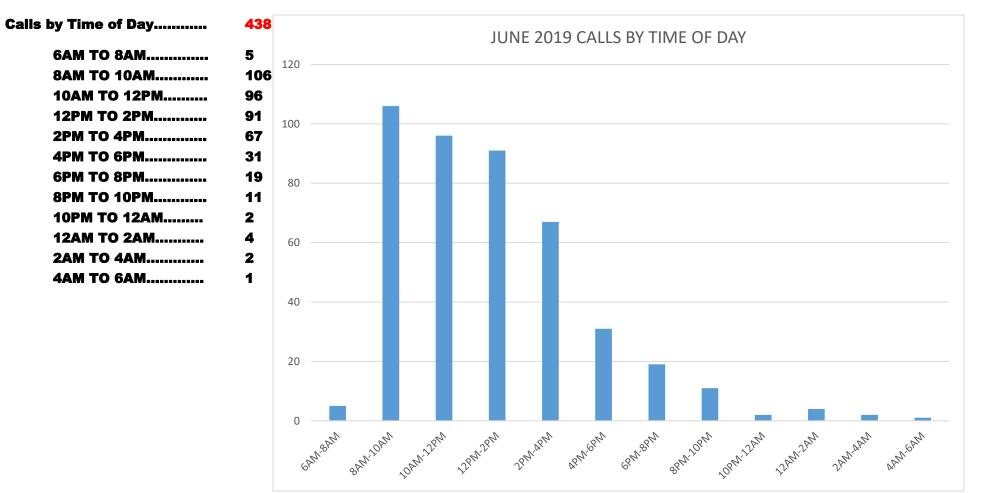
SHELTER NOTES



Calls by Day of Week..... 438 JUNE 2019 CALLS BY DAY OF WEEK 88 100 72 53 90 82 55 80 64 Sunday..... 21 70 60 50 40 30 20 10 0 SUNDAY MONDAY TUESDAY WEDNESDAY THURSDAY FRIDAY SATURDAY

SHELTER NOTES

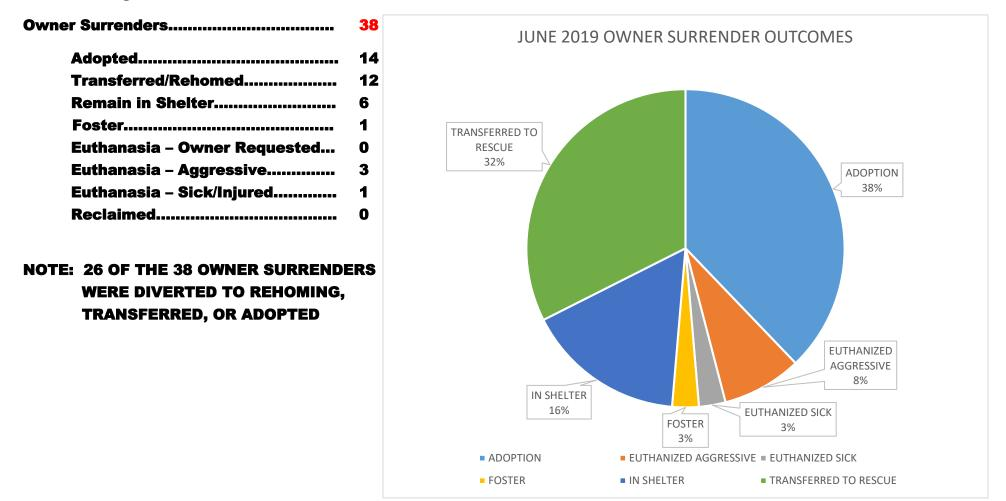
Monday..... Tuesday..... Wednesday..... Thursday..... Friday..... Saturday.....



SHELTER NOTES

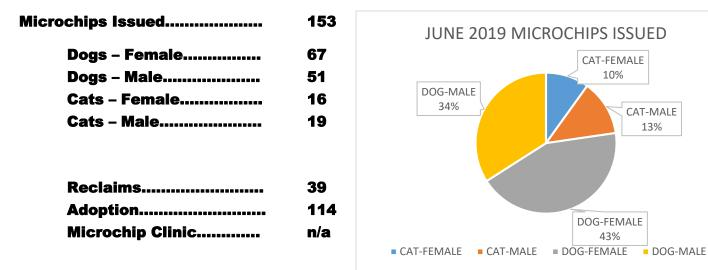
SHELTER NOTES

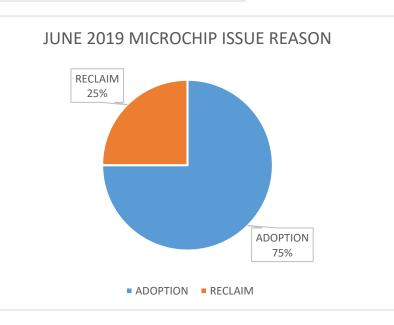
Beginning September 1st, 2018 our new Owner Surrender Policy was instituted at Montgomery County Animal Care and Control. The below figures will represent the number of pets that were owner surrendered and their subsequent outcome after being surrendered to the shelter. This number does not represent the number of pets that are diverted from entering the shelter.



SHELTER NOTES

Beginning on September 1st, 2018, Montgomery County Animal Care and Control instituted a new policy requiring all dogs and cats that are adopted or reclaimed at our facility must be implanted with a microchip tracking device.





SHELTER NOTES

Beginning September 1st, 2018 we will be instituting the new Owner Surrender Policy and mandatory microchipping through the shelter. The figures below represent a running total from January 1st, 2018 to July 31st 2018. We will be running a month to month comparison to the 2017 figures at the conclusion of this calendar year.

	Jan.	Feb.	Mar.	Apr.	May	Jun.	Jul.	Aug.	Sept.	Oct.	Nov.	Dec.	Total 2018	Trend
Owner Surrenders	59	67	80	102	101	111	92	94	39	40	46	27	858	
Stray Dogs/Puppy's	117	126	126	140	150	131	121	131	129	158	154	156	1,639	
Stray Cats/Kittens	60	70	73	89	156	157	166	138	115	166	102	62	1,354	
Call for Service	464	419	469	505	494	394	357	423	383	427	469	412	5,216	
Euthanasia Dog	25	57	29	27	43	43	33	36	33	33	22	35	416	
Euthanasia Cat	18	31	23	16	81	95	121	117	74	76	41	25	718	
Microchips Issued	N/A	N/A	N/A	N/A	N/A	N/A	N/A	N/A	117	177	132	128	554	
Owner Surrenders	48	60	47	83	78	38							354	758
Stray Dogs/Puppy's	130	135	178	144	149	154							890	1,766
Stray Cats/Kittens	69	41	42	67	189	229							637	979
Call for Service	475	376	504	426	441	438							2,660	5,332
Euthanasia Dog	23	42	27	18	31	28							169	338
Euthanasia Cat	6	8	26	21	18	102							181	189
Microchips Issued	109	105	131	128	118	153							745	1,418
LIVE RELEASE RATE	89%	82%	83%	87%	85%	67%							82%	
DOGS	74%	79%	89%	92%	85%	87%							84%	
CATS	92%	90%	63%	75%	85%	49%							76%	