


# July 2019 Animal Care and Control Stats

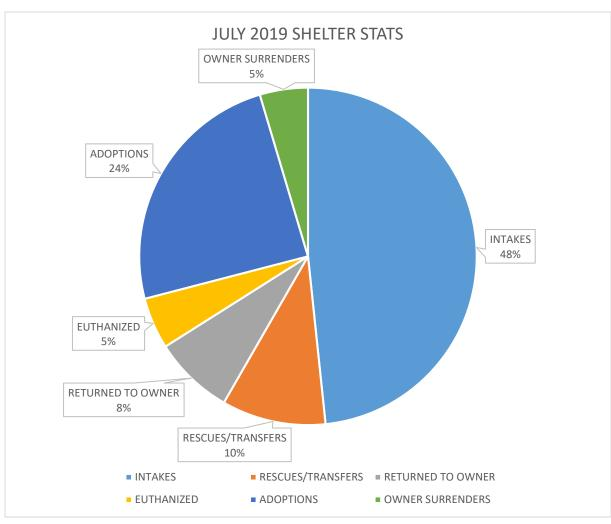


# Officer Field Activity and Intake/Adoption Statistics



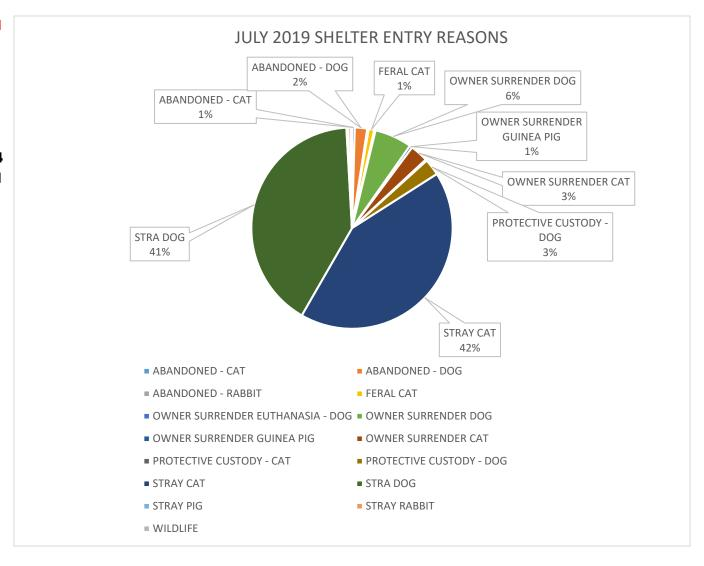
Incoming Calls Fielded.....

2.980



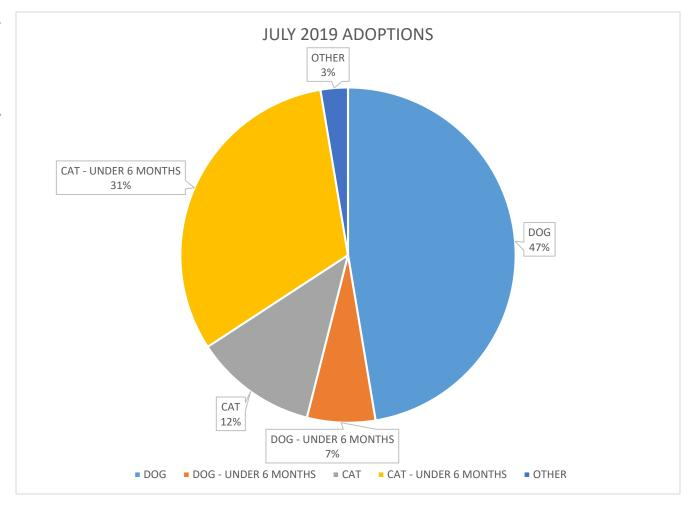
# SHELTER STATS (ENTRY REASON)

Entry Reason	451
Owner Surrender	43
Biting/Quarantine	0
Protective Custody	13
Died	0
Abandoned	11
Stray Dog	184
Stray Cat	191
Euth Request	1
Feral Cat	4
Adoption Return	0
Wildlife	1
Other	4



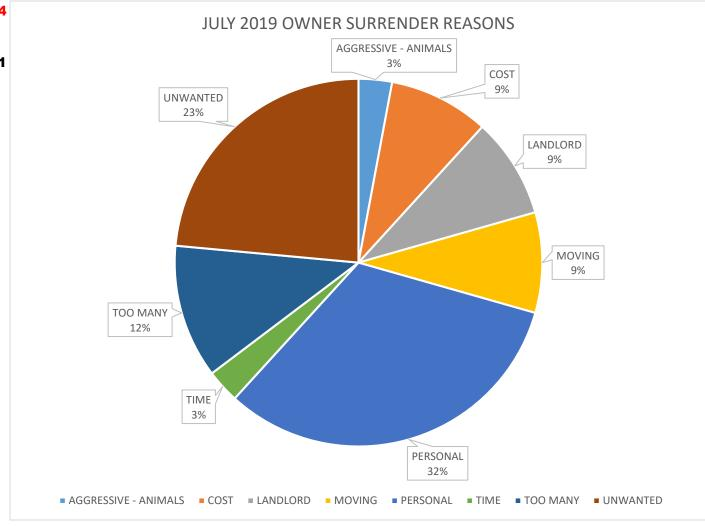
## SHELTER ADOPTIONS BY SPECIES

Adoptions	228
Bird	0
Cat	27
Chicken	0
Dog	108
Ferret	0
Kittens	72
Puppies	15
Other	6



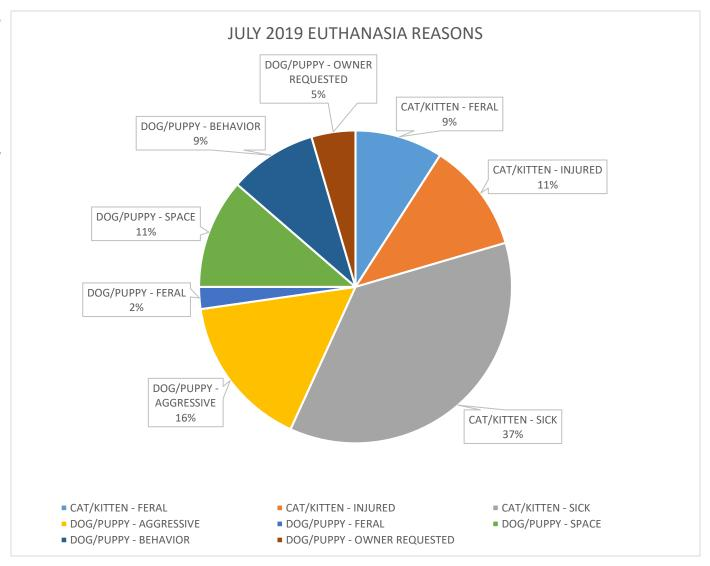
## **OWNER SURRENDER STATISTICS**

Owner Surrenders	3
Too Many Pets	4
Personal	1
No Time	1
Housing	0
Cost	3
Moving	3
Illness	0
Children	0
Aggressive – People	0
Aggressive – Animals	1
Landlord	3
House Soiling	0
Allergies	
Unwanted	
Behavior	0



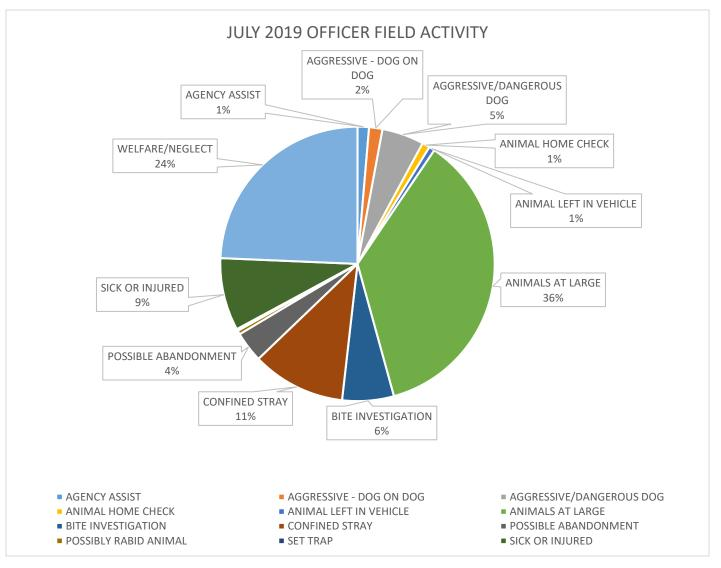
## **EUTHANASIA STATISTICS**

Euthanasia	44
Cat/Kitten – Behavior	0
Cat/Kitten – Aggressive	0
Cat – Feral	4
Cat/Kitten – Injured	5
Cat – Sick	2
Kitten – Sick	14
Dog/Puppy – Aggressive	7
Dog/Puppy – Behavior	4
Dog – Sick	0
Puppy – Sick	0
Dog/Puppy – Space	5
Dog – Owner Requested	2
Dog/Puppy – Feral	1

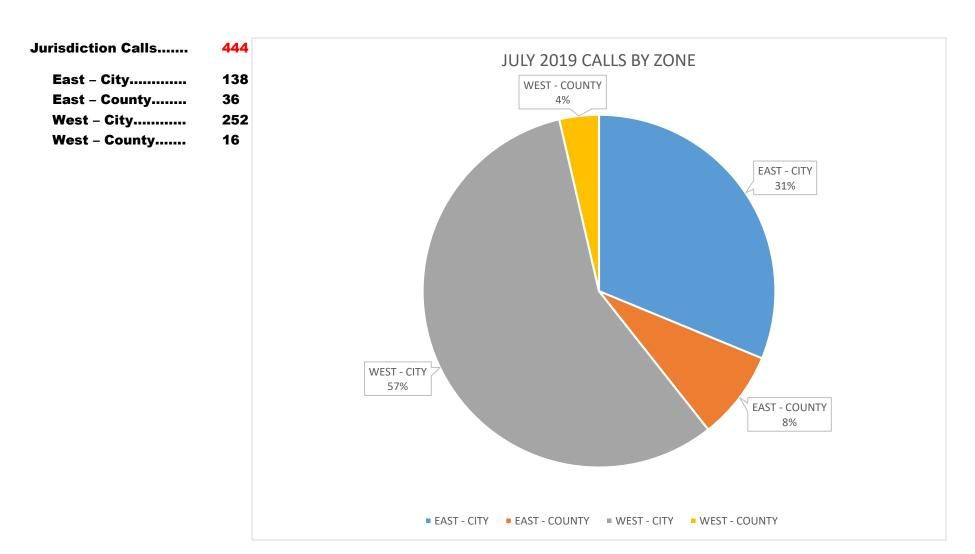


## **OFFICER ACTIVITY STATISTICS**

Activity Calls	.444
Aggressive/Dangerous Dog	22
Aggressive Dog to Dog	7
Animal Home Check	4
Animal Left in Vehicle	3
Animals at Large	161
Bite Investigation	<b>27</b>
Confined Stray	49
Assist Police	6
Possible Abandonment	16
Possible Rabid Animal	2
Sick or Injured Animal	38
Welfare/Neglect	108
Dog in School	0
Set Trap	1



# OFFICER ACTIVITY STATISTICS (Calls by Zones)



# OFFICER ACTIVITY STATISTICS (Calls by Jurisdiction)

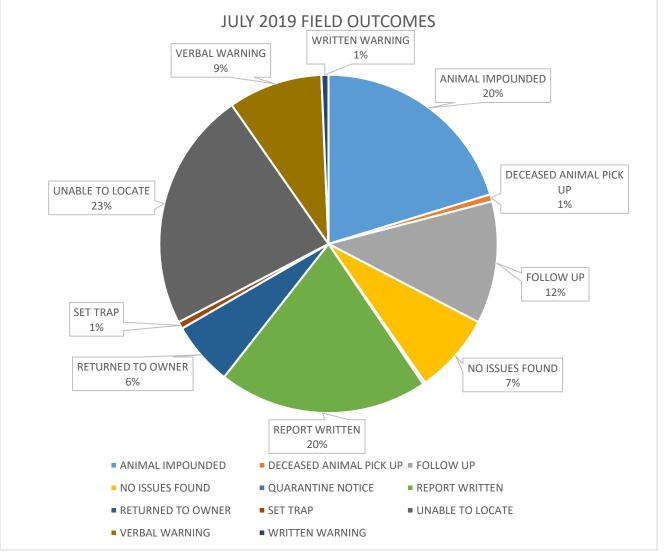
Jurisdiction City/County	444	JULY 2019 CALLS BY JURISDICTION
Clarksville City	390	
County	62	COUNTY 14%

CITY 86%

■ COUNTY ■ CITY

## SHELTER NOTES

Officer Field Activity	444
No One Home Notice	0
Verbal Warning	40
Written Warning	3
Animal Impounded	90
Deceased Animal Pickup	3
Returned to Owner	27
Report Written	89
No Issues Found	34
Unable to Locate Animal/Issue	102
Follow Up	<b>52</b>
Cruelty Investigation	0
Dangerous Dog Investigation	0
Set Trap	3

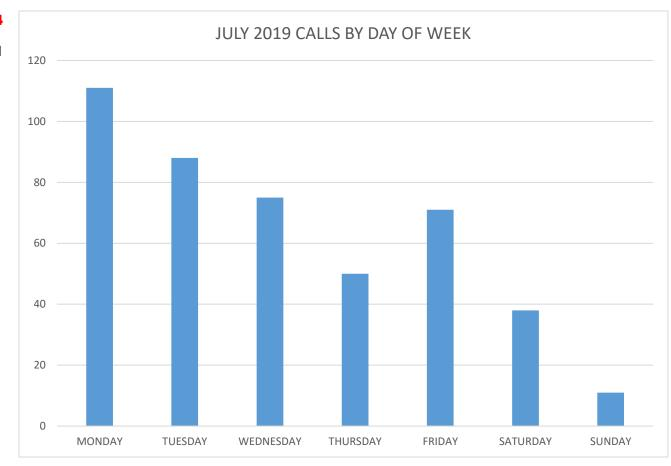


# SHELTER NOTES

Calls by Day of Week	444
Monday	111
Tuesday	88
Wednesday	75
Thursday	50
Friday	71
Saturday	38

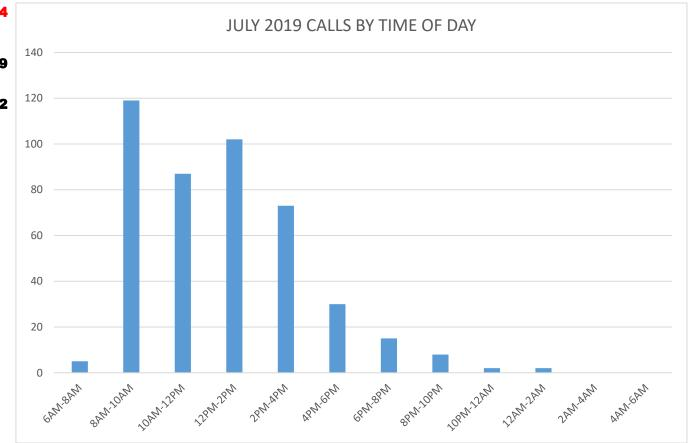
Sunday.....

11



# SHELTER NOTES

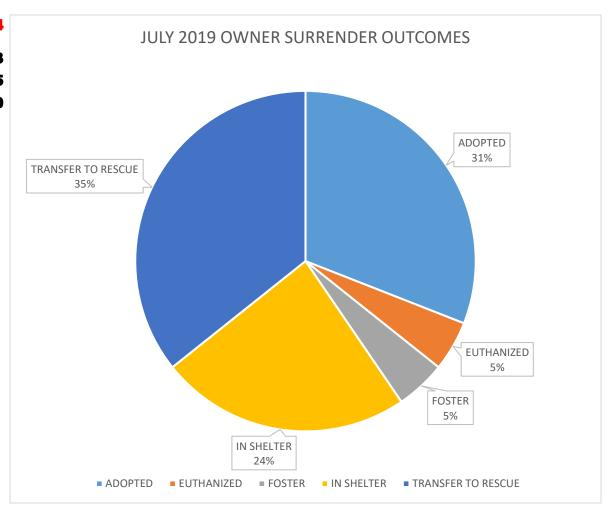
Calls by Time of Day	444
6AM TO 8AM	5
8AM TO 10AM	119
10AM TO 12PM	87
12PM TO 2PM	102
2PM TO 4PM	73
4PM TO 6PM	30
6PM TO 8PM	15
8PM TO 10PM	8
10PM TO 12AM	2
12AM TO 2AM	2
2AM TO 4AM	0
4AM TO 6AM	0



### SHELTER NOTES

Beginning September 1st, 2018 our new Owner Surrender Policy was instituted at Montgomery County Animal Care and Control. The below figures will represent the number of pets that were owner surrendered and their subsequent outcome after being surrendered to the shelter. This number does not represent the number of pets that are diverted from entering the shelter.

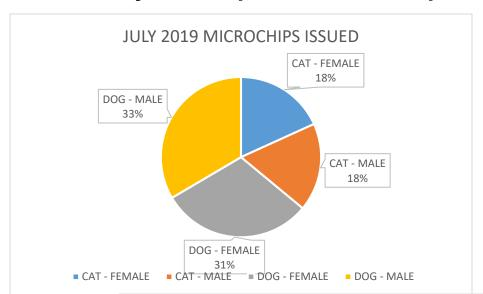
Owner Surrenders	44
Adopted	13
Transferred/Rehomed	15
Remain in Shelter	10
Foster	3
Euthanasia – Owner Requested	2
Euthanasia – Aggressive	0
Euthanasia – Sick/Injured	1
Peoloimed	^

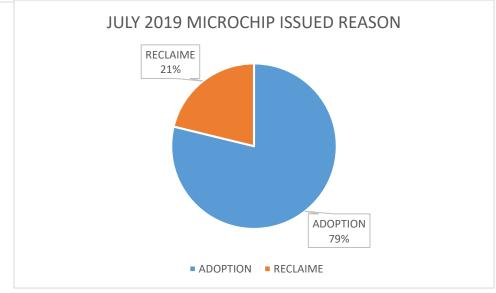


#### SHELTER NOTES

Beginning on September 1st, 2018, Montgomery County Animal Care and Control instituted a new policy requiring all dogs and cats that are adopted or reclaimed at our facility must be implanted with a microchip tracking device.

Microchips Issued	236
Dogs – Female	72
Dogs – Male	<b>79</b>
Cats – Female	43
Cats – Male	42
Reclaims	50
Adoption	186
Microchip Clinic	n/a





### SHELTER NOTES

Beginning September 1st, 2018 we will be instituting the new Owner Surrender Policy and mandatory microchipping through the shelter. The figures below represent a running total from January 1st, 2018 to July 31st 2018. We will be running a month to month comparison to the 2017 figures at the conclusion of this calendar year.

	Jan.	Feb.	Mar.	Apr.	May	Jun.	Jul.	Aug.	Sept.	Oct.	Nov.	Dec.	<b>Total 2018</b>	Trend
Owner Surrenders	59	67	80	102	101	111	92	94	39	40	46	27	858	
Stray Dogs/Puppy's	117	126	126	140	150	131	121	131	129	158	154	156	1,639	
Stray Cats/Kittens	60	70	<b>73</b>	89	156	157	166	138	115	166	102	62	1,354	
Call for Service	464	419	469	505	494	394	357	423	383	427	469	412	5,216	
Euthanasia Dog	25	<b>57</b>	29	<b>27</b>	43	43	33	36	33	33	22	35	416	
<b>Euthanasia Cat</b>	18	31	23	16	81	95	121	117	74	76	41	25	718	
Microchips Issued	N/A	N/A	N/A	N/A	N/A	N/A	N/A	N/A	117	177	132	128	554	
Owner Surrenders	48	60	47	83	78	38	34						354	758
Stray Dogs/Puppy's	130	135	178	144	149	154	184						890	1,766
Stray Cats/Kittens	69	41	42	67	189	229	191						637	979
Call for Service	475	376	504	426	441	438	444						2,660	5,332
Euthanasia Dog	23	42	27	18	31	28	21						169	338
<b>Euthanasia Cat</b>	6	8	26	21	18	102	23						181	189
Microchips Issued	109	105	131	128	118	153	236						745	1,418
LIVE RELEASE RATE	89%	82%	83%	87%	85%	67%	91%						82%	
DOGS	74%	79%	89%	92%	85%	87%	91%						84%	
CATS	92%	90%	63%	<b>75</b> %	85%	49%	90%						76%	