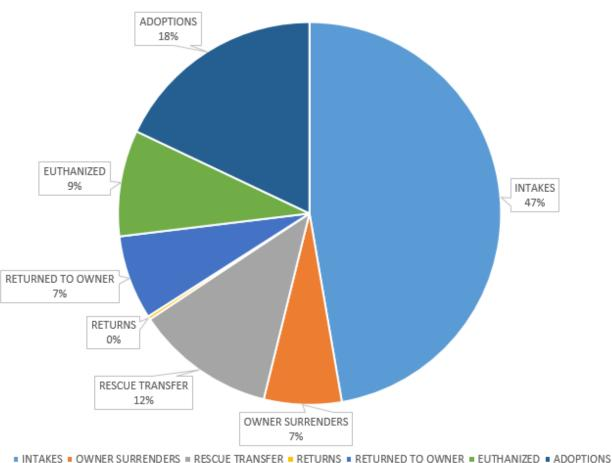


January 2019 Animal Care and Control Stats

Officer Field Activity and Intake/Adoption Statistics

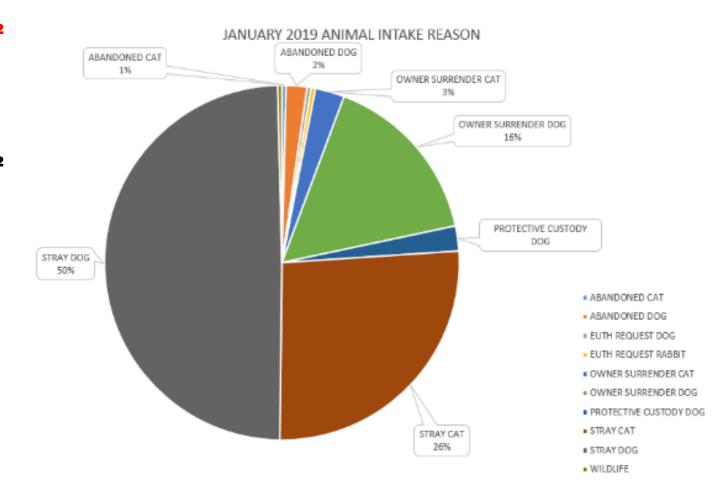
Activity Calls	475
Intake	263
Dogs	173
Cats	84
Other	2
Wildlife	0
Return To Owner	45
Dogs	41
Puppies	0
Cats	4
Rescue/Transferred	98
Live Releases	256
Adoption	113
Dog	77
Puppies	17
Cat	17
Kittens	16
Other	0
Euthanasia	36
Dog	26
Cat	9
Visitors	1,646
Incoming Calls Fielded	2,535

NOVEMBER 2018 SHELTER STATS



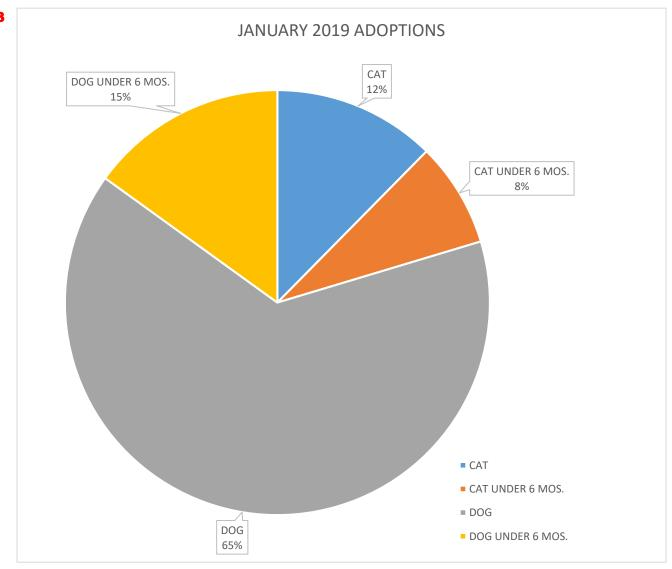
SHELTER STATS (ENTRY REASON)

Entry Reason	262
Owner Surrender	49
Biting/Quarantine	0
Protective Custody	6
Died	0
Abandoned	6
Stray Dog	122
Stray Dog – Under 6 Mos.	8
Stray Cat	60
Stray Cat – Under 6 Mos	9
Euth Request	2
Feral Cat	0
Adoption Return	0
Wildlife	0



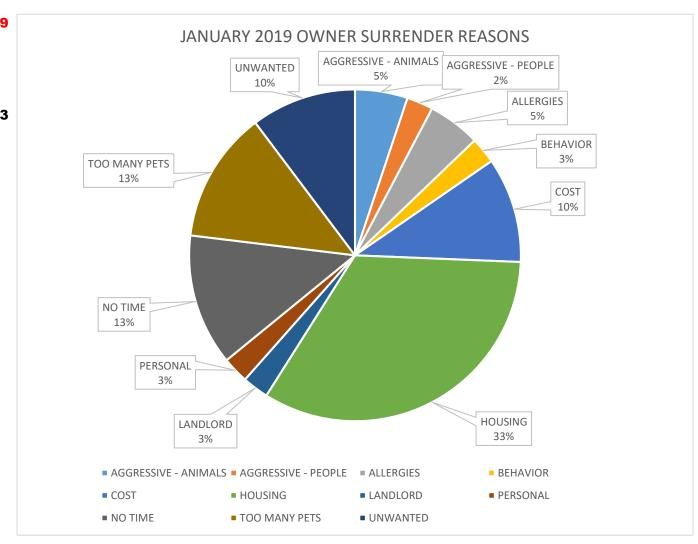
JANUARY 2019 MONTGOMERY COUNTY ANIMAL CARE AND CONTROL SHELTER ADOPTIONS BY SPECIES

Adoptions	113
Bird	0
Cat	14
Chicken	0
Dog	77
Ferret	0
Kittens	9
Puppies	17
Rabbit	0



JANUARY 2019 MONTGOMERY COUNTY ANIMAL CARE AND CONTROL OWNER SURRENDER STATISTICS

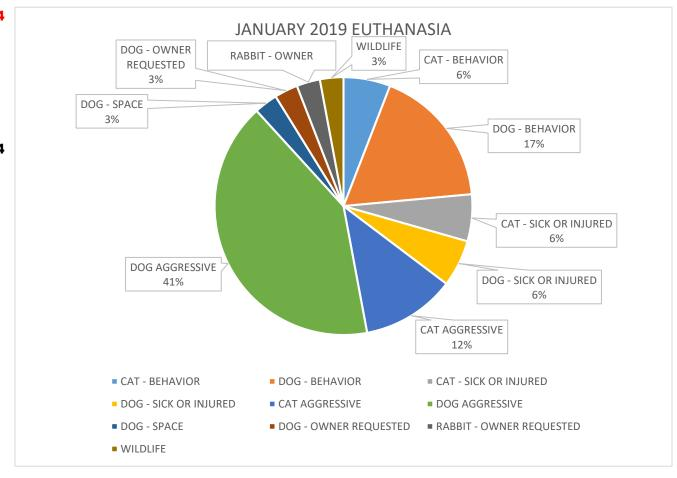
Owner Surrenders	39
Too Many Pets	5
Personal	1
No Time	5
Housing	1;
Cost	4
Moving	0
Illness	0
Children	0
Aggressive – People	1
Aggressive – Animals	1
Landlord	1
House Soiling	0
Allergies	2
Unwanted	4
Behavior	1



January 2019 Montgomery County Animal Care and Control Euthanasia Statistics

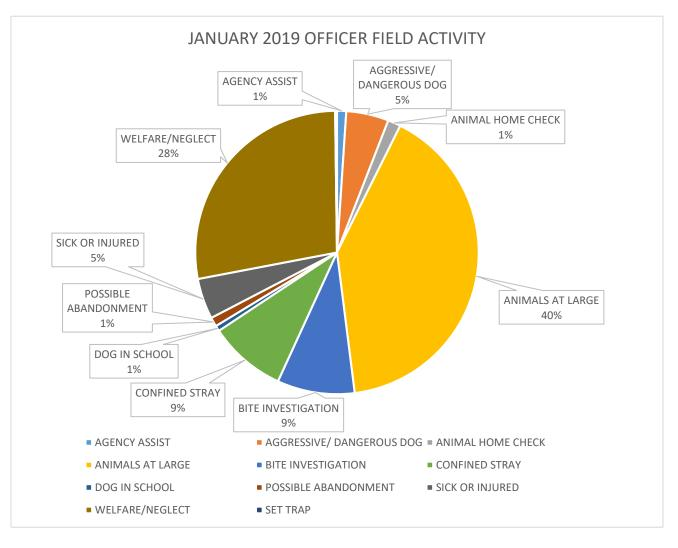
Eutnanasia	-34
Cat/Kitten Behavior	4
Dog/Puppy Behavior	6
Cat – Feral	0
Cat/Kitten Sick or Injured	2
Dog/Puppy Sick or Injured	2
Dog/Puppy Aggressive	14
Dog/Puppy Space	0
Cat – Owner Requested	0
Dog – Owner Requested	1

F--41- - -- - - ! -



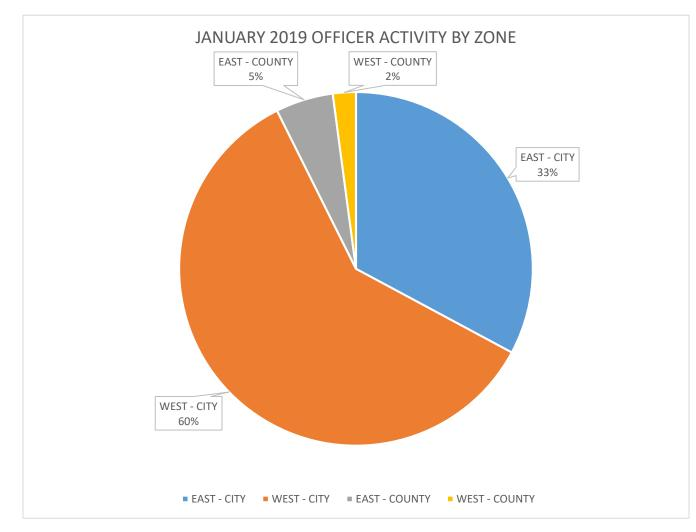
JANUARY 2019 MONTGOMERY COUNTY ANIMAL CARE AND CONTROL OFFICER ACTIVITY STATISTICS

Activity Calls	.475
Aggressive/Dangerous Dog	23
Animal Home Check	7
Animal Left in Vehicle	0
Animals at Large	193
Bite Investigation	42
Confined Stray	42
Assist Police	5
Possible Abandonment	5
Possible Rabid Animal	0
Sick or Injured Animal	22
Welfare/Neglect	132
Dog in School	3
Set Trap	1



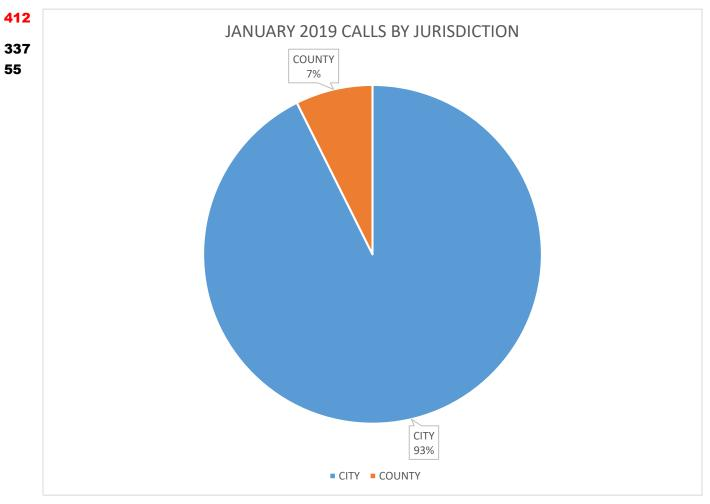
JANUARY 2019 MONTGOMERY COUNTY ANIMAL CARE AND CONTROL OFFICER ACTIVITY STATISTICS (Calls by Zones)

Jurisdiction Calls	412
East – City	126
East – County	42
West – City	211
West – County	13



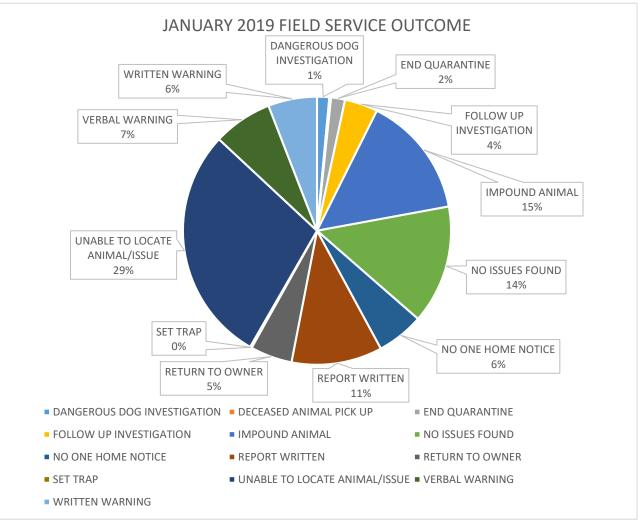
OFFICER ACTIVITY STATISTICS (Calls by Jurisdiction)

Jurisdiction City/County	412
Clarksville City	337
County	55



SHELTER NOTES

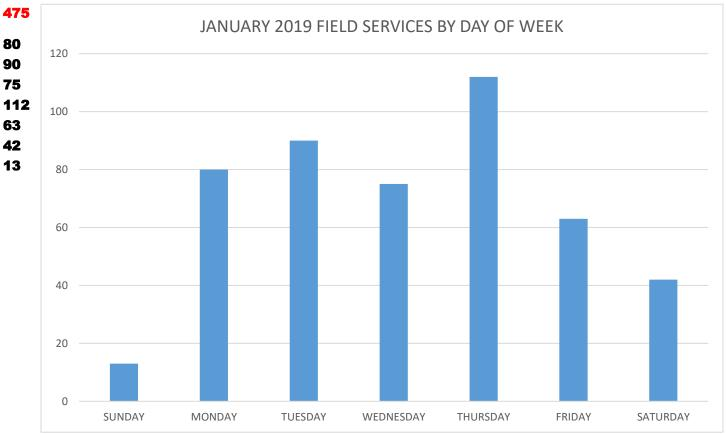
Officer Field Activity	475
No One Home Notice	27
Verbal Warning	34
Written Warning	28
Animal Impounded	70
Deceased Animal Pickup	1
Returned to Owner	24
Report Written	52
No Issues Found	68
Unable to Locate Animal/Issue	136
Follow Up	19
Cruelty Investigation	0
Dangerous Dog Investigation	7
Other	9



SHELTER NOTES

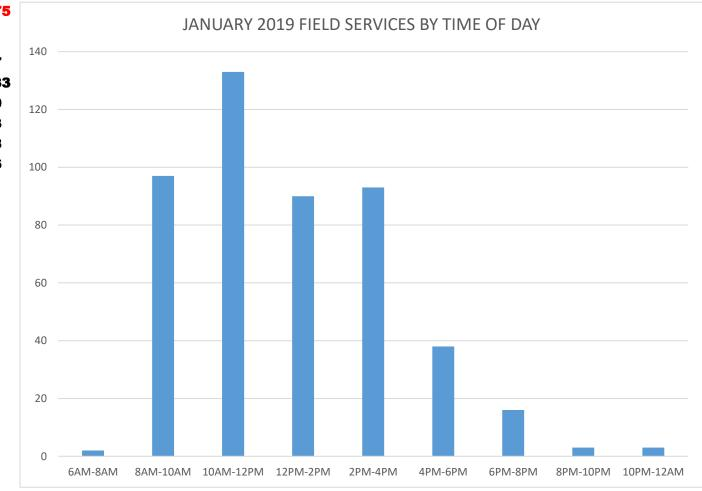
Calls by Day of Week	475
Monday	80
Tuesday	90
Wednesday	75
Thursday	112
Friday	63
Saturday	42

Sunday.....



SHELTER NOTES

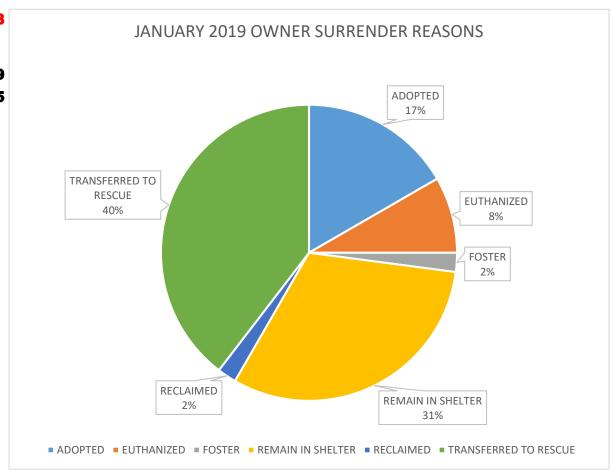
Calls by Time of Day	47
6AM TO 8AM	2
8AM TO 10AM	97
10AM TO 12PM	13
12PM TO 2PM	90
2PM TO 4PM	93
4PM TO 6PM	38
6PM TO 8PM	16
8PM TO 10PM	3
10PM TO 12AM	3
12AM TO 2AM	0
2AM TO 4AM	0
4AM TO 6AM	0



SHELTER NOTES

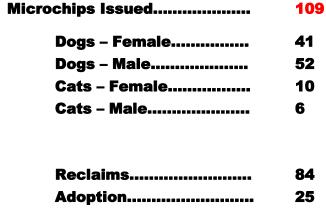
Beginning September 1st, 2018 our new Owner Surrender Policy was instituted at Montgomery County Animal Care and Control. The below figures will represent the number of pets that were owner surrendered and their subsequent outcome after being surrendered to the shelter. This number does not represent the number of pets that are diverted from entering the shelter.

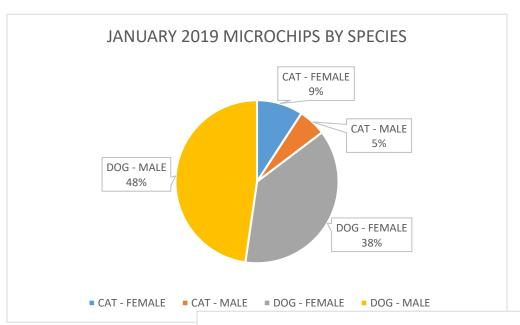
Owner Surrenders	. 48
Adopted	8
Transferred/Rehomed	. 19
Remain in Shelter	. 15
Foster	. 1
Euthanasia – Owner Requested	. 2
Euthanasia – Aggressive	. 2
Euthanasia – Sick/Injured	. 0

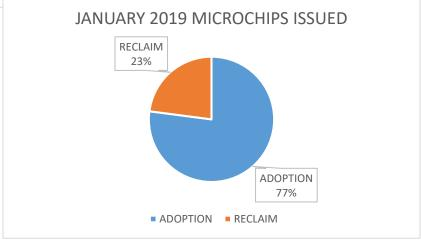


SHELTER NOTES

Beginning on September 1st, 2018, Montgomery County Animal Care and Control instituted a new policy requiring all dogs and cats that are adopted or reclaimed at our facility must be implanted with a microchip tracking device.







SHELTER NOTES

Beginning September 1st, 2018 we will be instituting the new Owner Surrender Policy and mandatory microchipping through the shelter. The figures below represent a running total from January 1st, 2018 to July 31st 2018. We will be running a month to month comparison to the 2017 figures at the conclusion of this calendar year.

	Jan.	Feb.	Mar.	Apr.	May	Jun.	Jul.	Aug.	Sept.	Oct.	Nov.	Dec.	Total 2018
Owner Surrenders	59	67	80	102	101	111	92	94	39	40	46	27	858
Stray Dogs/Puppy's	117	126	126	140	150	131	121	131	129	158	154	156	1,639
Stray Cats/Kittens	60	70	73	89	156	157	166	138	115	166	102	62	1,354
Call for Service	464	419	469	505	494	394	357	423	383	427	469	412	5,216
Euthanasia Dog	25	57	29	27	43	43	33	36	33	33	22	35	416
Euthanasia Cat	18	31	23	16	81	95	121	117	74	76	41	25	718
Microchips Issued	N/A	N/A	N/A	N/A	N/A	N/A	N/A	N/A	117	177	132	128	554

Owner Surrenders 48
Stray Dogs/Puppy's 130
Stray Cats/Kittens 69
Call for Service 475
Euthanasia Dog 23
Euthanasia Cat 6
Microchips Issued 109