
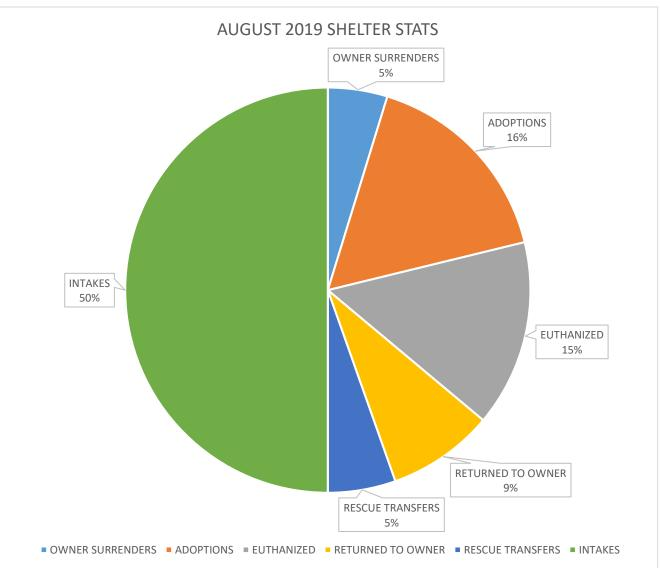


## August 2019 Animal Care and Control Stats



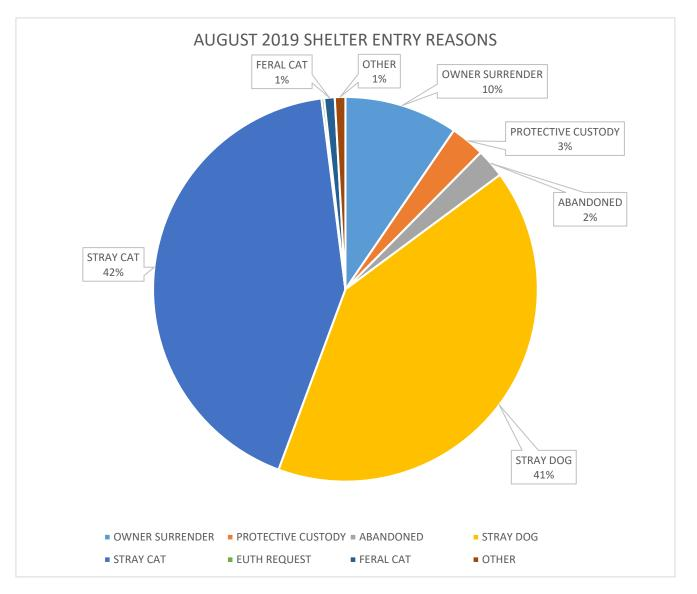
# Officer Field Activity and Intake/Adoption Statistics





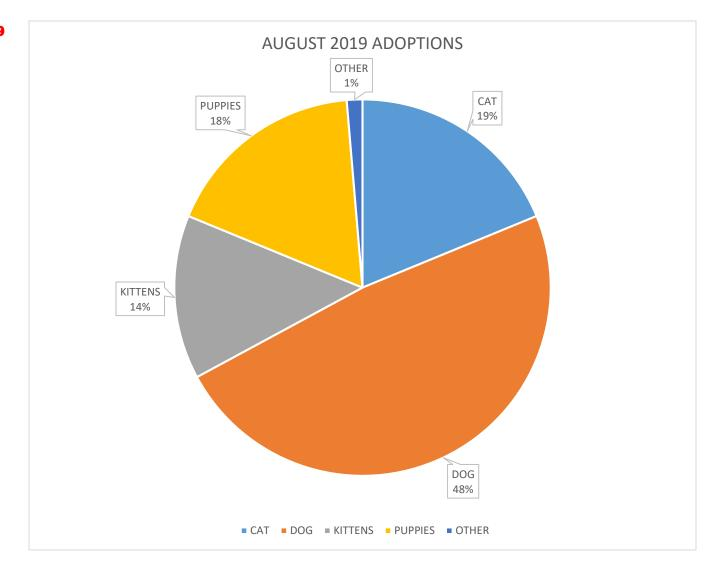
## SHELTER STATS (ENTRY REASON)

Entry Reason	453
Owner Surrender	55
Biting/Quarantine	0
Protective Custody	13
Died	0
Abandoned	11
Stray Dog	184
Stray Cat	191
Euth Request	1
Feral Cat	4
Adoption Return	0
Wildlife	1
Other	A



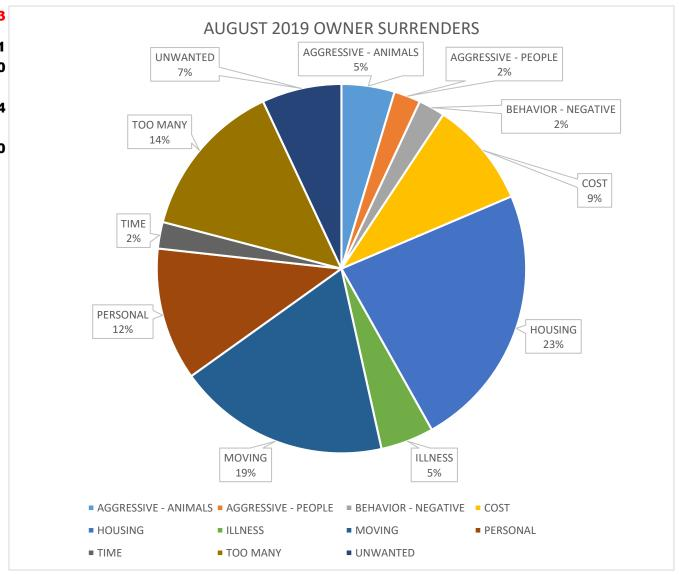
## SHELTER ADOPTIONS BY SPECIES

Adoptions	149
Bird	0
Cat	28
Chicken	0
Dog	72
Ferret	0
Kittens	21
Puppies	26
Other	2



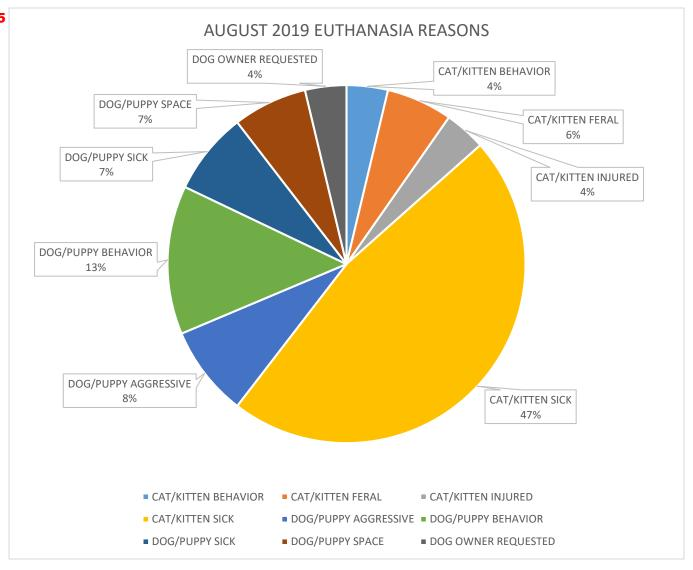
### **OWNER SURRENDER STATISTICS**

Ov	vner Surrenders	4
	Too Many Pets	1
	Personal	10
	No Time	1
	Housing	14
	Cost	4
	Moving	10
	Illness	2
	Children	0
	Aggressive – People	1
	Aggressive – Animals	2
	Landlord	0
	House Soiling	0
	Allergies	0
	Unwanted	3
	Behavior	0



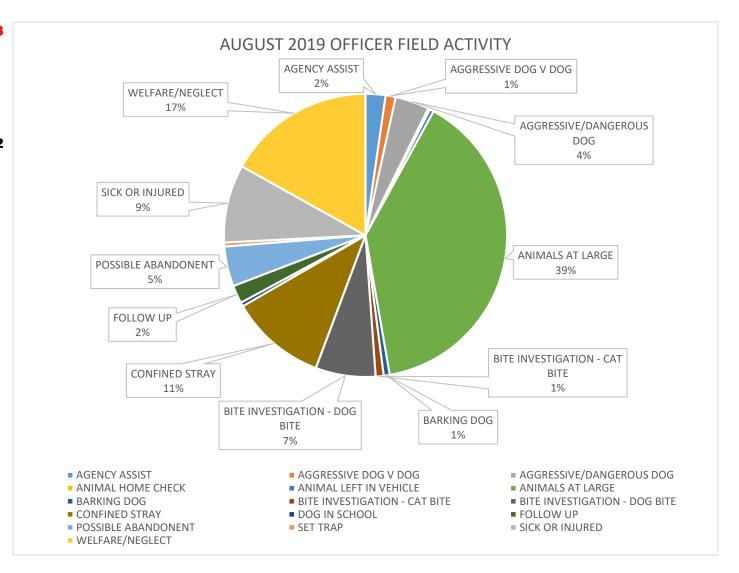
## **EUTHANASIA STATISTICS**

Euthanasia	13
Cat/Kitten – Behavior	5
Cat/Kitten – Aggressive	0
Cat – Feral	8
Cat/Kitten – Injured	5
Cat/Kitten- Sick	63
Dog/Puppy – Aggressive	11
Dog/Puppy – Behavior	18
Dog/puppy - Sick	10
Dog/Puppy – Space	9
Dog – Owner Requested	5
Dog/Puppy – Feral	0



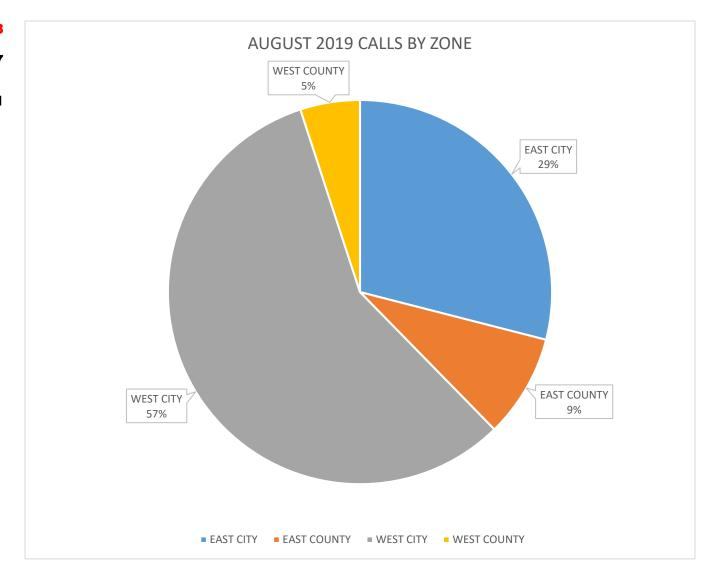
### OFFICER ACTIVITY STATISTICS

Activity Calls	438
Aggressive/Dangerous Dog	17
Aggressive Dog to Dog	5
Animal Home Check	1
Animal Left in Vehicle	2
Animals at Large	172
Barking Dog	3
Bite Investigation	34
Confined Stray	48
Assist Police	10
Possible Abandonment	20
Possible Rabid Animal	0
Sick or Injured Animal	39
Welfare/Neglect	74
Dog in School	2
Set Trap	2
Follow Up	9



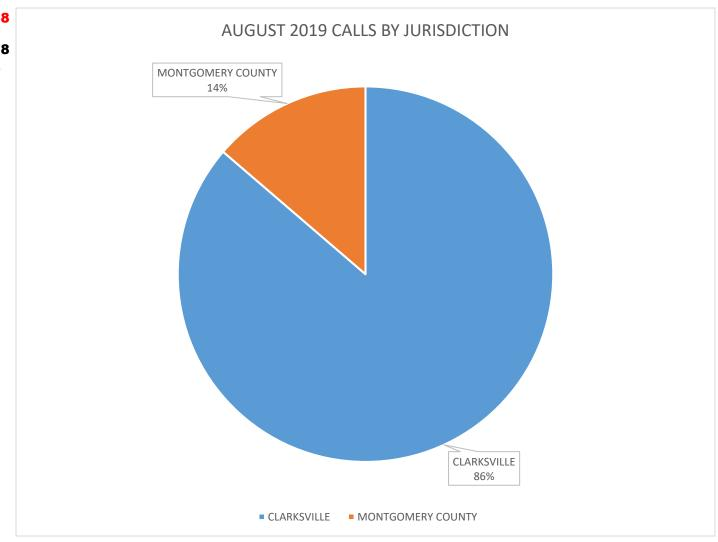
## OFFICER ACTIVITY STATISTICS (Calls by Zones)

Jurisdiction Calls	438
East – City	127
East – County	38
West - City	251
West - County	22



## OFFICER ACTIVITY STATISTICS (Calls by Jurisdiction)

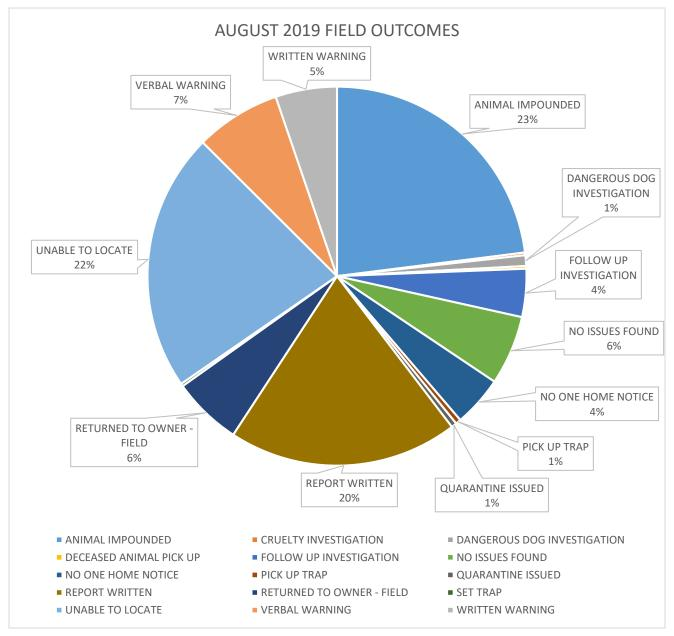
Jurisdiction City/County	438
Clarksville City	378
County	60



### SHELTER NOTES

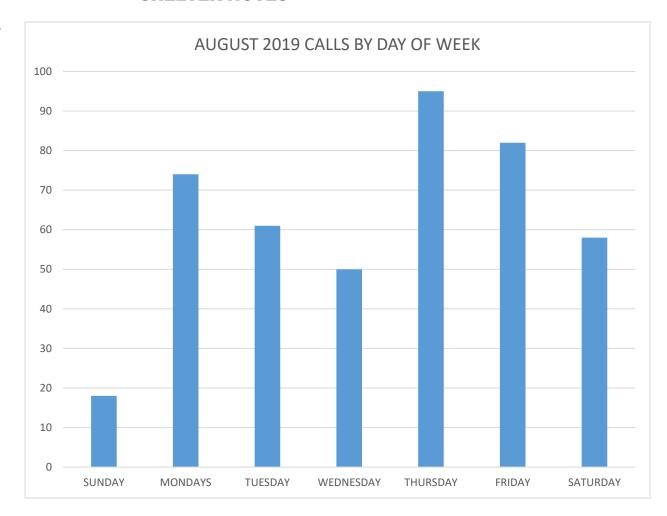
Officer Field Activity	438
No One Home Notice	19
Verbal Warning	32
Written Warning	23
Animal Impounded	101
Deceased Animal Pickup	1
Returned to Owner	26
Report Written	86
No Issues Found	26
Unable to Locate Animal/Issu	e 97
Follow Up	18
Cruelty Investigation	1
Dangerous Dog Investigation.	4
Set Trap	1

Pick Up Trap...... 3



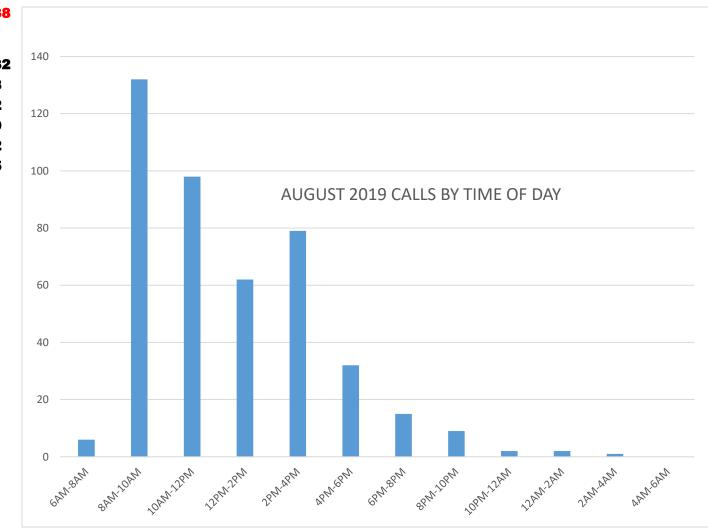
## SHELTER NOTES

Calls by Day	of Week	438
Monda	ıy	74
Tuesda	ay	61
Wedne	esday	50
Thurso	lay	95
Friday		82
Saturd	lay	58
Sunda	y	18



## SHELTER NOTES

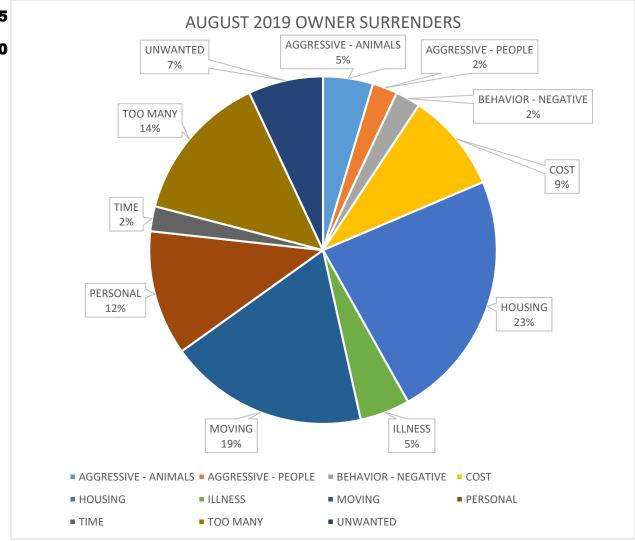
Calls I	y Time of Day	43
	6AM TO 8AM	6
	8AM TO 10AM	13
	10AM TO 12PM	98
	12PM TO 2PM	62
;	2PM TO 4PM	79
	4PM TO 6PM	32
	6PM TO 8PM	15
	8PM TO 10PM	9
	10PM TO 12AM	2
	12AM TO 2AM	2
	2AM TO 4AM	1
1	4AM TO 6AM	0



### SHELTER NOTES

Beginning September 1st, 2018 our new Owner Surrender Policy was instituted at Montgomery County Animal Care and Control. The below figures will represent the number of pets that were owner surrendered and their subsequent outcome after being surrendered to the shelter. This number does not represent the number of pets that are diverted from entering the shelter.

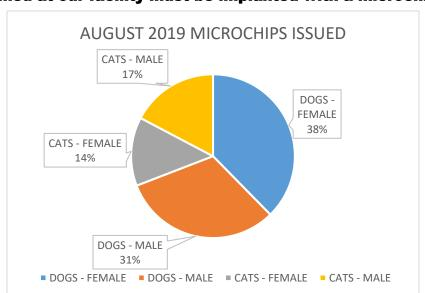
Owner Surrenders	5
Adopted	2
Transferred/Rehomed	8
Remain in Shelter	7
Foster	5
Euthanasia – Owner Requested	4
Euthanasia – Aggressive	6
Euthanasia – Sick/Injured	1
Euthanasia – Space	3
Declaimed	4

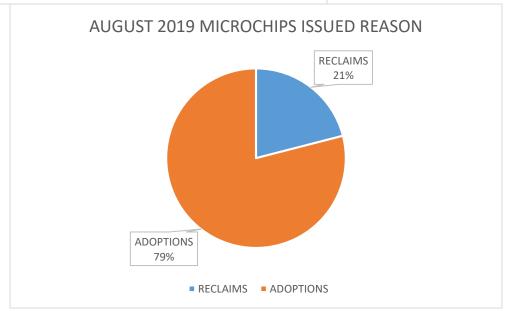


### SHELTER NOTES

Beginning on September 1st, 2018, Montgomery County Animal Care and Control instituted a new policy requiring all dogs and cats that are adopted or reclaimed at our facility must be implanted with a microchip tracking device.

Microchips Issued	162
Dogs – Female	61
Dogs – Male	51
Cats – Female	22
Cats - Male	28
Reclaims	34
Adoption	128
Microchip Clinic	n/a





### SHELTER NOTES

Beginning September 1st, 2018 we will be instituting the new Owner Surrender Policy and mandatory microchipping through the shelter. The figures below represent a running total from January 1st, 2018 to July 31st 2018. We will be running a month to month comparison to the 2017 figures at the conclusion of this calendar year.

	Jan.	Feb.	Mar.	Apr.	May	Jun.	Jul.	Aug.	Sept.	Oct.	Nov.	Dec.	Total 2018	Trend
Owner Surrenders	59	67	80	102	101	111	92	94	39	40	46	27	858	
Stray Dogs/Puppy's	117	126	126	140	150	131	121	131	129	158	154	156	1,639	
Stray Cats/Kittens	60	70	<b>73</b>	89	156	157	166	138	115	166	102	62	1,354	
<b>Call for Service</b>	464	419	469	505	494	394	357	423	383	427	469	412	5,216	
<b>Euthanasia Dog</b>	25	<b>57</b>	29	27	43	43	33	36	33	33	22	35	416	
<b>Euthanasia Cat</b>	18	31	23	16	81	95	121	117	74	76	41	25	718	
Microchips Issued	N/A	N/A	N/A	N/A	N/A	N/A	N/A	N/A	117	177	132	128	554	
LIVE RELEASE RATE 2018														
TOTAL RATE	82%	77%	84%	85%	65%	80%	56%	67%	69%	71%	77%	81%	74%	
DOGS	86%	80%	86%	<b>87</b> %	80%	85%	<b>79%</b>	80%	<b>75%</b>	84%	84%	81%	82%	
CATS	74%	<b>73</b> %	76%	82%	41%	<b>52</b> %	41%	56%	<b>62</b> %	<b>57%</b>	69%	82%	64%	
Owner Surrenders	48	60	47	83	78	38	34	55					409	613
Stray Dogs/Puppy's	130	135	178	144	149	154	184	184					1,074	1,611
Stray Cats/Kittens	69	41	42	67	189	229	191	191					828	1,242
Call for Service	475	376	<b>504</b>	426	441	438	444	438					3,098	4,647
<b>Euthanasia Dog</b>	23	42	27	18	31	28	21	54					223	335
<b>Euthanasia Cat</b>	6	8	26	21	18	102	23	81					262	393
Microchips Issued	109	105	131	128	118	153	236	162					745	1,118
LIVE RELEASE RATE	89%	82%	83%	87%	85%	67%	91%	70%					82%	
DOGS	74%	79%	89%	92%	85%	87%	91%	81%					85%	
CATS	92%	90%	63%	75%	85%	49%	90%	51%					76%	