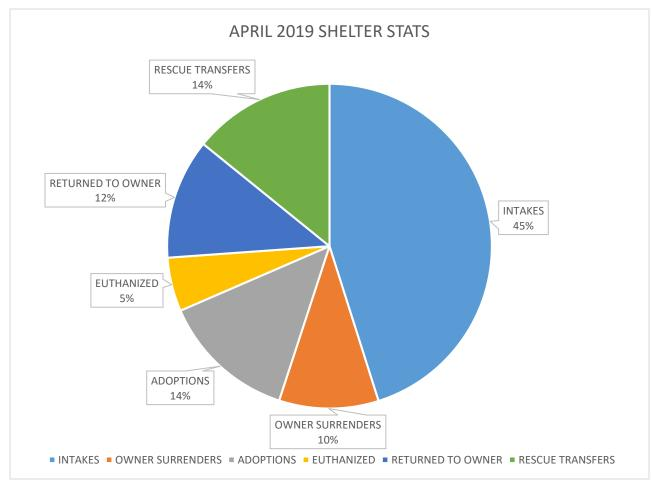


# **April 2019 Animal Care and Control Stats**





Intake  Dogs		
Dogs	504	Activity Calls
Cats Other Wildlife Return To Owner Dogs Puppies Cats  Rescue/Transferred Live Releases Adoption Dog Puppies Kittens Other	328	Intake
Other	202	Dogs
Wildlife  Return To Owner  Dogs  Puppies  Rescue/Transferred  Live Releases  Adoption  Dog  Puppies  Kittens  Other	115	Cats
Return To Owner  Dogs Puppies  Cats  Rescue/Transferred  Live Releases  Adoption  Dog  Puppies  Kittens  Other	11	Other
Dogs Puppies  Cats  Rescue/Transferred  Live Releases  Adoption  Dog  Puppies  Cat  Kittens  Other	0	Wildlife
Puppies  Cats  Rescue/Transferred  Live Releases  Adoption  Dog  Puppies  Cat  Kittens  Other	87	Return To Owner
Cats  Rescue/Transferred  Live Releases  Adoption  Dog  Puppies  Cat  Kittens	82	Dogs
Rescue/Transferred  Live Releases  Adoption  Dog  Puppies  Cat  Kittens	0	Puppies
Live Releases  Adoption  Dog  Puppies  Cat  Kittens	5	Cats
Adoption  Dog  Puppies  Cat  Kittens	103	Rescue/Transferred
Dog Puppies Cat Kittens	286	Live Releases
Puppies  Cat  Kittens  Other	98	Adoption
Cat Kittens Other	<b>72</b>	Dog
Kittens Other	5	Puppies
Other	12	Cat
	3	Kittens
Fullbanasia	6	Other
Eutnanasia	39	Euthanasia
Dog	18	Dog
Cat	21	=

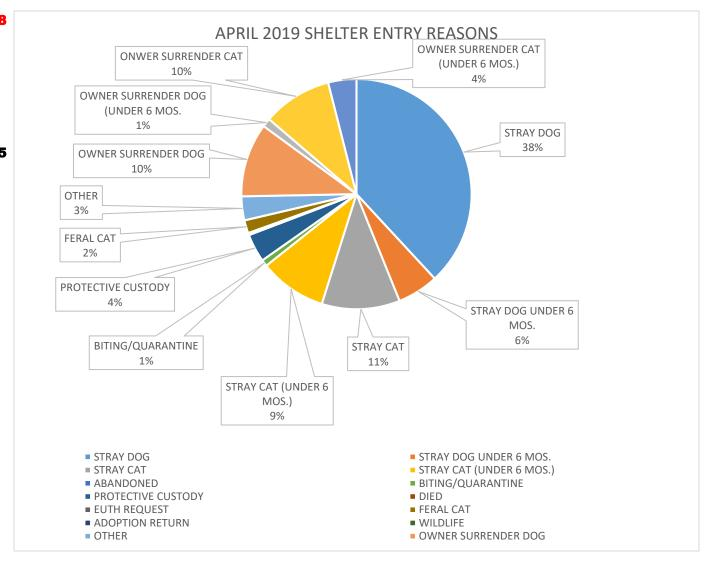


Visitors.....

Incoming Calls Fielded.....

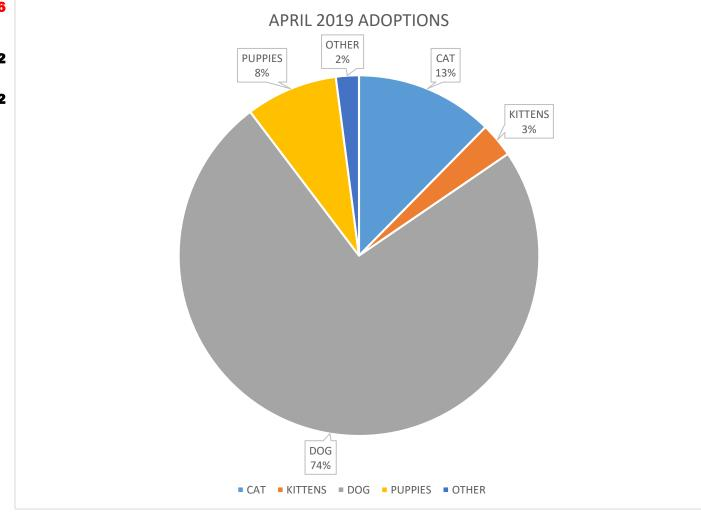
# **SHELTER STATS (ENTRY REASON)**

Entry Reason	32
Owner Surrender	83
Biting/Quarantine	3
Protective Custody	13
Died	0
Abandoned	0
Stray Dog	12
Stray Dog – Under 6 Mos.	19
Stray Cat	36
Stray Cat – Under 6 Mos	31
Euth Request	1
Feral Cat	6
Adoption Return	0
Wildlife	0
Other	11



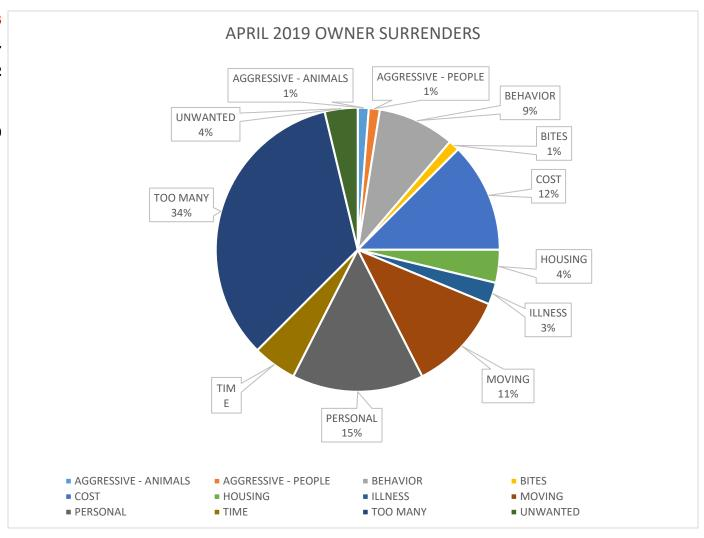
# APRIL 2019 MONTGOMERY COUNTY ANIMAL CARE AND CONTROL SHELTER ADOPTIONS BY SPECIES





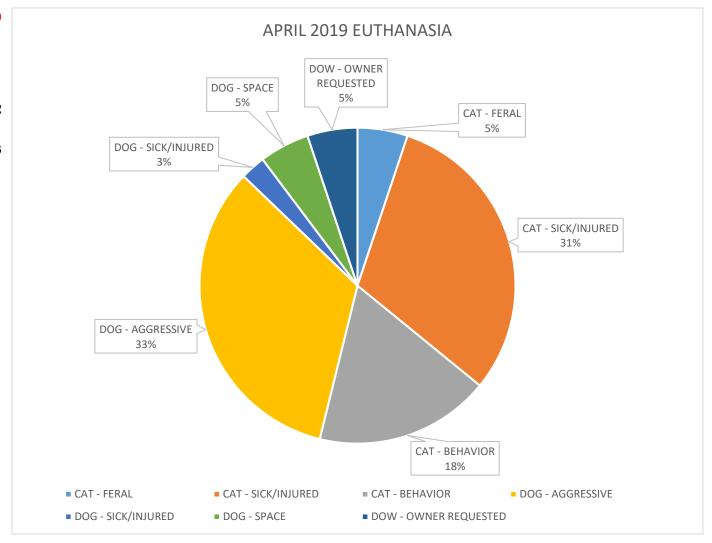
# **OWNER SURRENDER STATISTICS**

Owner Surrenders	83
Too Many Pets	27
Personal	12
No Time	4
Housing	3
Cost	10
Moving	9
Illness	2
Children	0
Aggressive – People	1
Aggressive – Animals	1
Landlord	0
House Soiling	0
Allergies	0
Unwanted	3
Behavior	7



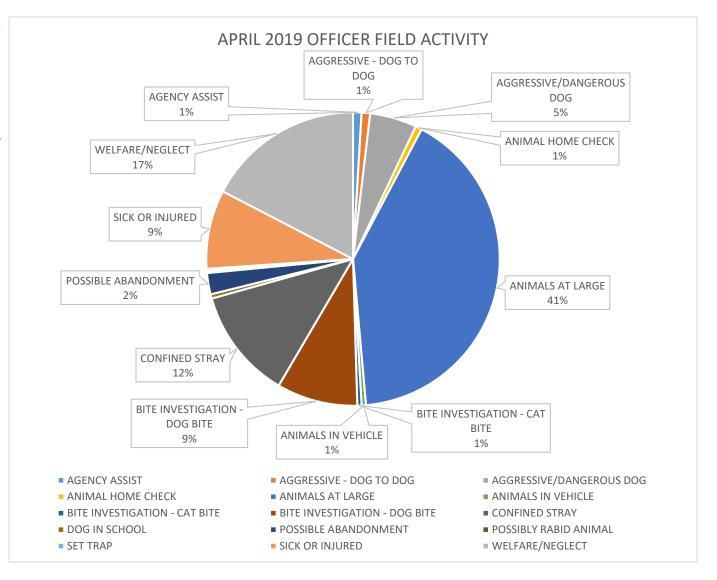
# **EUTHANASIA STATISTICS**

Euthanasia	39
Cat/Kitten Behavior	7
Dog/Puppy Behavior	0
Cat – Feral	2
Cat/Kitten Sick or Injured	12
Dog/Puppy Sick or Injured	1
Dog/Puppy Aggressive	13
Dog/Puppy Space	2
Cat – Owner Requested	0
Dog – Owner Requested	2



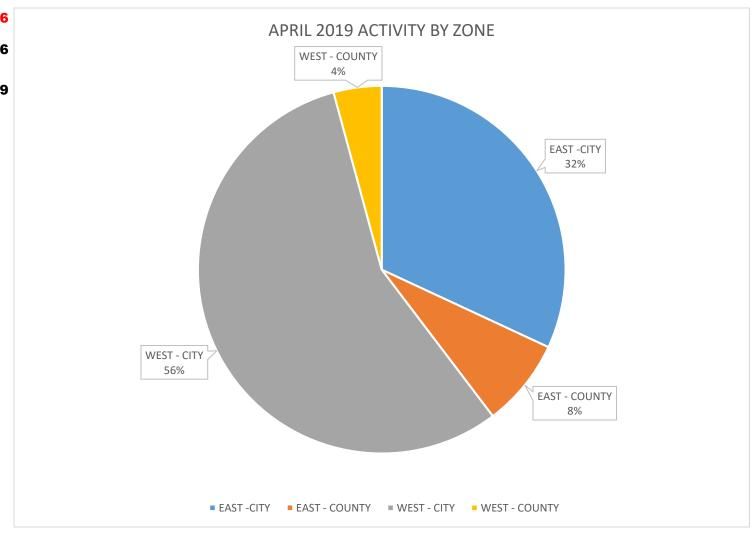
## **OFFICER ACTIVITY STATISTICS**

Activity Calls	.426
Aggressive/Dangerous Dog	22
Aggressive Dog to Dog	4
Animal Home Check	3
Animal Left in Vehicle	2
Animals at Large	174
Bite Investigation	40
Confined Stray	<b>52</b>
Assist Police	4
Possible Abandonment	10
Possible Rabid Animal	1
Sick or Injured Animal	37
Welfare/Neglect	
Dog in School	
Set Trap	



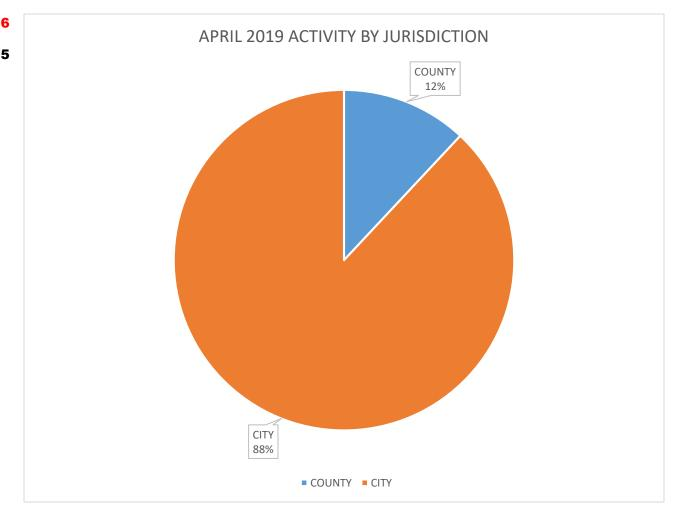
# **OFFICER ACTIVITY STATISTICS (Calls by Zones)**





# **OFFICER ACTIVITY STATISTICS (Calls by Jurisdiction)**

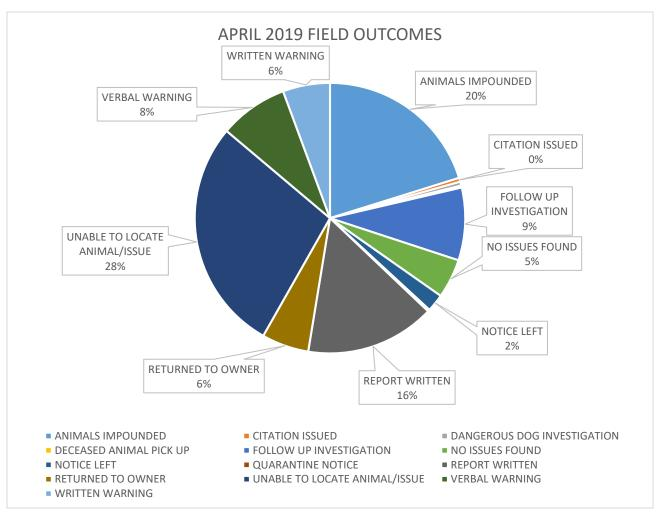
Jurisdiction City/County	420
Clarksville City	37
County	51



## **SHELTER NOTES**

Officer Field Activity	426
No One Home Notice	9
Verbal Warning	35
Written Warning	24
Animal Impounded	86
Deceased Animal Pickup	1
Returned to Owner	24
Report Written	66
No Issues Found	20
Unable to Locate Animal/Issue	119
Follow Up	37
Cruelty Investigation	0
Dangerous Dog Investigation	2

Set Trap..... 1



## **SHELTER NOTES**

Calls	by	Day	of	Week	4	126
-------	----	-----	----	------	---	-----

 Monday......
 107

 Tuesday......
 87

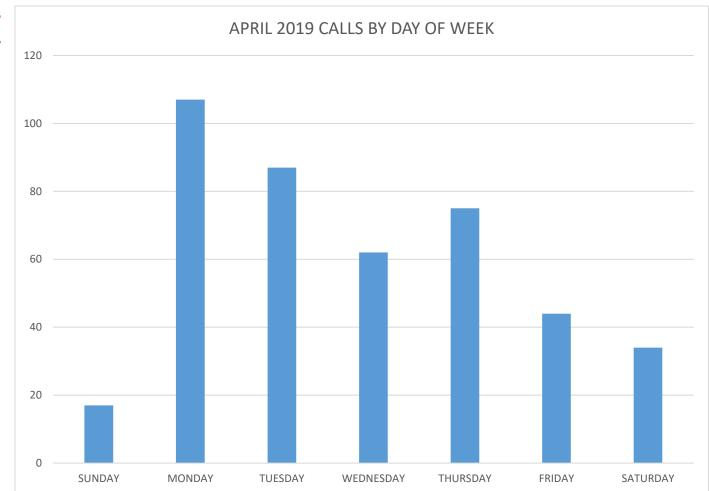
 Wednesday......
 62

 Thursday......
 75

 Friday......
 44

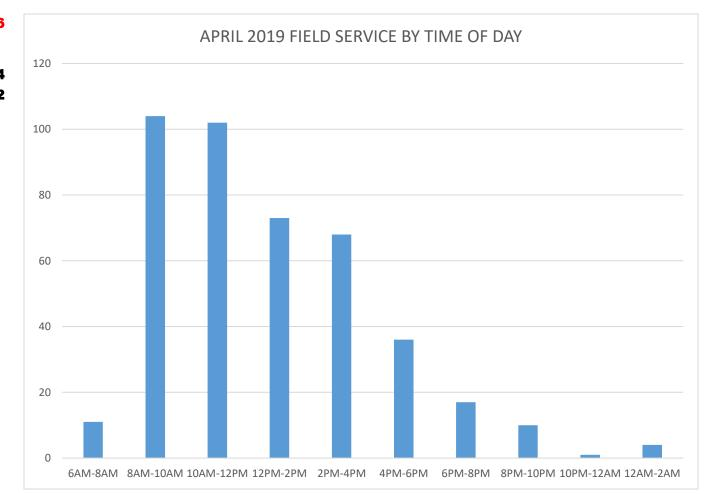
 Saturday......
 34

 Sunday......
 17



## **SHELTER NOTES**

Calls by Time of Day	420
6AM TO 8AM	11
8AM TO 10AM	104
10AM TO 12PM	102
12PM TO 2PM	73
2PM TO 4PM	68
4PM TO 6PM	36
6PM TO 8PM	17
8PM TO 10PM	10
10PM TO 12AM	1
12AM TO 2AM	4
2AM TO 4AM	0
4AM TO 6AM	0

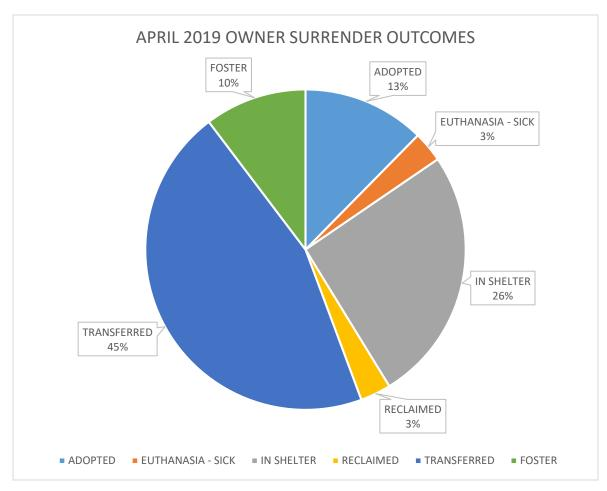


#### **SHELTER NOTES**

Beginning September 1st, 2018 our new Owner Surrender Policy was instituted at Montgomery County Animal Care and Control. The below figures will represent the number of pets that were owner surrendered and their subsequent outcome after being surrendered to the shelter. This number does not represent the number of pets that are diverted from entering the shelter.

Owner Surrenders				
Adopted	12			
Transferred/Rehomed	44			
Remain in Shelter	25			
Foster	10			
Euthanasia – Owner Requested	1			
Euthanasia – Aggressive	0			
Euthanasia – Sick/Injured	3			
Reclaimed	3			

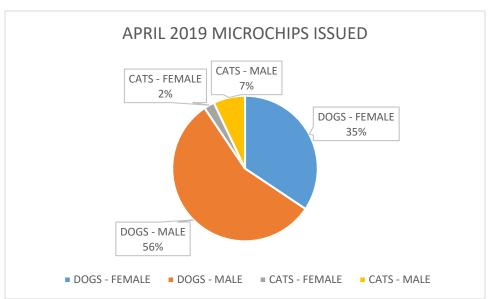
NOTE: 61 of the 83 owner surrenders were rehomed, placed in foster, adopted, or transferred

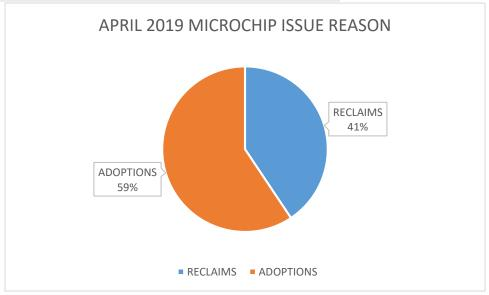


## **SHELTER NOTES**

Beginning on September 1st, 2018, Montgomery County Animal Care and Control instituted a new policy requiring all dogs and cats that are adopted or reclaimed at our facility must be implanted with a microchip tracking device.

Microchips Issued	128
Dogs – Female	44
Dogs – Male	<b>72</b>
Cats – Female	3
Cats – Male	9
Reclaims	44
Adoption	<b>76</b>





## **SHELTER NOTES**

Beginning September 1st, 2018 we will be instituting the new Owner Surrender Policy and mandatory microchipping through the shelter. The figures below represent a running total from January 1st, 2018 to July 31st 2018. We will be running a month to month comparison to the 2017 figures at the conclusion of this calendar year.

	Jan.	Feb.	Mar.	Apr.	May	Jun.	Jul.	Aug.	Sept.	Oct.	Nov.	Dec.	Total 2018
Owner Surrenders	59	67	80	102	101	111	92	94	39	40	46	27	858
Stray Dogs/Puppy's	117	126	126	140	150	131	121	131	129	158	154	156	1,639
Stray Cats/Kittens	60	70	<b>73</b>	89	156	157	166	138	115	166	102	62	1,354
<b>Call for Service</b>	464	419	469	505	494	394	357	423	383	427	469	412	5,216
<b>Euthanasia Dog</b>	25	<b>57</b>	29	27	43	43	33	36	33	33	22	35	416
<b>Euthanasia Cat</b>	18	31	23	16	81	95	121	117	74	76	41	25	718
Microchips Issued	N/A	N/A	N/A	N/A	N/A	N/A	N/A	N/A	117	177	132	128	554
Owner Surrenders	48	60	47	83									
Stray Dogs/Puppy's	130	135	178	144									
Stray Cats/Kittens	69	41	42	67									
<b>Call for Service</b>	475	376	504	426									
<b>Euthanasia Dog</b>	23	42	27	18									
<b>Euthanasia Cat</b>	6	8	26	21									
Microchips Issued	109	105	131	128									
LIVE RELEASE RATE	89%	82%	83%	87%									
DOGS	74%	79%	89%	92%									
CATS	92%	90%	63%	75%									